

# Volume 6, Issue 10, October 2017 17<sup>th</sup> Anniversary Issue

www.feainformation.com

www.feaiej.com

www.feapublications.com


**BETA CAE Systems** 



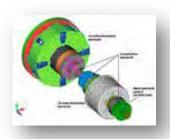
**ESI Group** 




**RESCALE** 



**Predictive Engineering** 



YouTube



GM





# FEA Information Inc.

A publishing company founded April 2000 – published monthly since October 2000. The publication's focus is engineering technical solutions/information. FEA Information Inc. publishes:

# FEA Information Engineering Solutions

www.feapublications.com

Contact: <a href="my@feainformation.com">my@feainformation.com</a>

# FEA Information Engineering Journal

www.feaiej.com

Contact: <a href="mailto:yanhua@feainformation.com">yanhua@feainformation.com</a>

# FEA Information China Engineering Solutions

Simplified and Traditional Chinese

To receive this publication contact <a href="mailto:yanhua@feainformation.com">yanhua@feainformation.com</a>



logo courtesy - Lancemore







































### **FEA Information News Sections**

- 02 FEA Information Inc. Profile
- 03 Platinum Participants
- 05 TOC
- 06 Announcements

# **Articles – Blogs – News**

07	LSTC	15 <sup>th</sup> International LS-DYNA Users Conference & Users Metting
08	BETA	BETA CAE Systems - EPILYSIS
11	ESI	ESI - Releases Virtual Seat Solution 2017
13	RESCALE	Rescale - Dinex chose Rescale's ScaleX platform
16	PREDICTIVE	Predictive - FEA Consulting Services
17	MSC	Materials Sciences Corporation - MAT162
	China	China FEA News –Events - Participants
	YouTube	YouTube Monthly Choices
	EDU	Educational Institutions - LS-DYNA
	Websites	Participant website Monthly URL's

#### **Sections**

Automotive News Editor: Dilip BhalsodAerospace News Editor: Marnie Azadian

- Solutions
- Participants
- Distribution & Consulting
- · Cloud/On Demand/Subscription
- · ATD Barrier THUMS
- · Classes & Events will return in Dec. in full for the 2018 term
- · Social Media
- LSTC Information & Apps

**New Features:** Editor - Yanhua Zhao

A Customized Job Manager for Metal Forming Simulations with LS-DYNA Yuzhong Xiao, Xinhai Zhu, Li Zhang, Houfu Fan - LSTC

### Announcements

#### **NOVEMBER**

11/15–17 Conference: 35th CADFEM ANSYS Simulation [www.cadfem.de]

11/24 Class: Material Failure and GISSMO in LS-DYNA [www.hengstar.com]

Instructor: Mr. Yanfei Fan (Hengstar)

#### **DECEMBER:**

**DynaS**+ - Charlotte MICHEL

Training Manager - For information E-mail: <a href="mailto:c.michel@dynasplus.com">c.michel@dynasplus.com</a>

• December the 7th and 8<sup>th</sup>

"Composite materials" training with Ala Tabiei

· December 14th and 15th

"NVH Training" with Yun Huang, LSTC

# January 2018 -

LSTC classes are now listed [www.lstc.com]

We will bring back our individual classes and events section starting with the December issue.

Any suggestions please contact Marsha Victory <a href="mailto:mv@feainformation.com">mv@feainformation.com</a>

Over the Years with FEA Information: Special thanks to all of our readers, engineers, consultants, hardware, software, cloud participants, distributors, professors, students and everyone that has helped FEA Information grow and prosper. Best Regards, Marsha

Tay and Cody, Then



Tay and Cody, Now



Thank you for all your reading and input on suggestions over the years Best regards, Marsha <a href="mailto:mw@feainformation.com">mw@feainformation.com</a>



June 10-12, 2018

Edward Hotel & Convention Center Dearborn, MI, USA

#### Welcome:

The conference will host a forum for engineers, professors, students, consultants, industry leaders, and interested parties to exchange their ideas, and listen to the latest in industry and academic presentations..

The presenter (1) One Presenter of the accepted paper will receive a complimentary (no fee) conference registration, when they register using the "LSTC Conference" group registration code at the Edward Hotel.

#### **Conference Dates:**

Sunday06/10/2018RegistrationExhibition AreaReceptionMonday06/11/2018RegistrationExhibition AreaBanquetTuesday06/12/2018RegistrationExhibition AreaClosing

**Wednesday/Thursday** 06/13-14/2018 Training Classes

**Information:** 

Abstracts & papers <u>papers@lstc.com</u>
Participation, Registration <u>conference@lstc.com</u>

**Abstract Submission on line:** 

Deadline: November 15th, 2017

On line being processed by DYNAmore GmbH

www.dynamore.de/paper2018

Paper Submission: Deadline: February 14, 2018 FIRM

Notification and templates will be provided by DYNAmore

For any questions please write papers@lstc.com

Abstracts: <a href="https://www.dynamore.de/paper2018">www.dynamore.de/paper2018</a> <a href="https://www.dynamore.de/paper2018">www.ls-dynaconferences.com</a>

# **Conference Call For Papers**

- Acoustics
- Aerospace
- Automotive

Crashworthiness

Durability

NVH

- Ballistics and Penetration
- Biomechanics
- Civil Engineering
- Electromagnetics
- Fluid Dynamics

Compressible

ALE (Lagrangian, Eulerian)

**CESE** 

Incompressible

- Granular Flow
- Heat Transfer
- HPC & Cloud Services
- Impact and Drop Testing
- Manufacturing Processes
- Material Parameter Identification
- Metal Forming
- Modeling Techniques
- · Nuclear Power
- Occupant Safety
- Optimization
- Particle Method

Airbag Particle Method

Discrete Elements

Element Free Galerkin


Peradynamics

Smooth Particle Hydrodynamics

Smooth Particle Galerkin

- PrePost Processing
- Seismic Engineering
- · Ship Building

Developing CAE software systems for all simulation disciplines. Products: ANSA preprocessor/ EPILYSIS solver and META post-processor suite, and SPDRM, the simulationprocess-data-and-resources manager, for a range of industries, incl. the automotive, railway vehicles, aerospace, motorsports, chemical processes engineering, energy, electronics...



The new FEA solver

The EPILYSIS solver is the new addition to the BETA CAE Systems analysis tools family and is available with the ANSA/EPILYSIS/META suite.

Named after the Greek word for solution, it operates as a solution in the field of Finite Element embodying the accumulated knowledge from 25 years of collaboration with the CAE community. EPILYSIS covers numerous solution types and intends to bridge the gap between pre- and post-processing for disciplines such as Structural, NVH, Optimization, and more.

#### **Structural Linear**

- Perform structural linear static analysis on models subjected to static loads when materials do not exceed their yield limit and deformations remain small with respect to overall dimension.
- Perform real symmetric Eigenvalues
   analysis to evaluate the natural frequencies
   and the normal modes of structures. The
   Block-Lanczos and Automated Multi-Level Substructuring (AMLS) methods are supported.

# **Dynamics**

- Execute frequency response analysis using the direct or the modal method to evaluate the behavior of structures in the frequency domain.
- For frequency response analysis the Fluid-Structure interface may also be employed.
- Efficient solution of modal frequency response analysis for large scale models with a relatively high number of normal modes through the implemented Fast FRA algorithm.
- Perform direct or modal transient response analysis to determine the response of structures in the time domain.

#### Structural non-linear

- Perform quasi-static simulation between rigid and/or deformable structures that have small strains (linear materials) when non linear contacts are present.
- Substructuring
- Reduce large scale models using the static condensation process based on the Guyan method.
- For dynamic problems, dynamic substructuring is also supported based on the Component Mode Synthesis (CMS) method.

### **High Performance Computing**

- Shared memory parallel process technology that utilizes all the available system processors to reduce solution times
- Designed to solve analyses on large scale models with sophisticated in-and-out of core capabilities.
- Applications
- A wide range of FEA problems that are often addressed by engineers require a structural analysis. EPILYSIS solver can cover several structural simulation scenarios effortlessly in combination with the several pre-processing tools of ANSA.
- In Safety analysis it is a common practice to dependent the dummy from the seat.
   Making use of a predefined scenario, the seat dependent tool is based on the

- EPILYSIS solver to perform dependeration automatically.
- The NVH Console in ANSA is a powerful tool to conduct the NVH analyses of multi-component assemblies. In collaboration with the EPILYSIS solver, it is able to calculate in the same environment the required modal reduced models (components) and beam stiffeners and continue with a FRF based assembly analysis.
- Several optimization tasks can be set within the Task manager of ANSA and invoke the use of the EPILYSIS solver. The solver provides the necessary results as input data for the optimizer according to which it will continue its optimization cycle.
- The ANSA and META products offer the perfect environment for composite modeling by introducing unique features that make the whole process more efficient. The EPILYSIS solver can drive this process one step further with the analysis of several loadcases in composite structures.
- EPILYSIS can support a streamlined process from ANSA to META that is able to provide an optimized mesh based on the results of discretization error in critical areas of a structure.

#### **Features**

- Thoroughly tested for robustness and accuracy with respect to NAFEMS other well-known benchmark tests
- Advanced tools for early detection of modeling errors
- Available solution error messages show the root of the problem
- Can be run in batch mode without any user interaction
- Designed to solve large scaled models efficiently
- The analyses are using a shared memory parallel process (multi threading)
- Features several solution types applicable in many industry sectors

### **Benefits**

- Decreases costs through less physical prototyping
- Explores a variety of "What-if" scenarios with minimal cost
- Completes the analysis process from pre to post processing in an efficient and intuitive way
- Maximizes the return on software investments
- Being in a pre-processing environment makes complex processes easier
- A solver that is integrated in a well known pre-processor environment with numerous assistant tools

ESI Group [www.esi-group.com]

A leading innovator in Virtual Prototyping software and services. Specialist in material physics, ESI has developed a unique proficiency in helping industrial manufacturers replace physical prototypes by virtual prototypes, allowing them to virtually manufacture, assemble, test and pre-certify their future products.



# ESI's new Human Models for the Disaled, Elderly and Overweight

ESI Releases Virtual Seat Solution 2017 to Address the Challenges of Automotive and Aircraft Seat Manufacturing - Latest software capabilities help engineers deliver safer, lighter and more comfortable seats at first try-out

Paris, France – October 3, 2017 – ESI Group is a leading innovator in Virtual Prototyping software and services for manufacturing industries, announces the release of ESI Virtual Seat Solution 2017, the only software on the market specifically designed for the virtual prototyping of seats in the aeronautics and ground transportation industries. The software solution empowers OEMs (Original Equipment Manufacturers) and seat suppliers to design, test, improve and pre-certify their seat prototypes, fully and virtually, without the need for costly physical prototypes. Not only do these industrial clients save cost and time, they are also able to deliver highly innovative lightweight seats, while ensuring all aspects of their performance.

Seat quality requirements are higher than ever before, and engineers must meet those demands by offering seats that are safe, lightweight, and comfortable. In the latest release of Virtual Seat Solution 2017, ESI has extended the software's capabilities to support important safety standards and help engineers take into consideration a rich diversity of seat occupants.

#### Certification and comfort of aircraft seat

"When you design and engineer a disruptive seating solution in the aeronautic industry, ensuring the 16G EASA and FAA certification is one of the main challenges. Using ESI Virtual Seat Solution is a powerful way for us to evaluate the performance of our seat and anticipate the issues at a lower cost and much faster than any usual time-consuming test with expensive prototypes. We can virtually test different designs and material alternatives, and iterate as many times as necessary to succeed in the virtual pre-certification of the seat. By avoiding the time loss and the associated cost to correct an unsuccessful real test, we have managed to drastically reduce the time to market of our TiSeat," commented Benjamin Saada, CEO of Expliseat.

The dedicated aeronautic version of Virtual Seat Solution 2017 offers a fully guided Head Impact Criteria (HIC) process, addressing one of the most challenging pre-certification tests. This 2017 version not only simplifies the dynamic testing set-up and analysis, but it also gives more precise results, thanks to accurate positioning of the Hybrid II dummy and new functionalities such as harness definition. All this enables seat and interior engineers to perform in a few clicks the virtual design iterations they need to succeed in their seat certification.

Aside from seat certification, Virtual Seat Solution 2017 offers dedicated functionalities and human models for the assessment of comfort and living space. In this version, ESI has extended its human model library to include elderly, overweight, and disabled people and thereby enables evaluation of the comfort of the seat for a wide range of passengers. ESI presented these new models and their application on a virtual prototype of Zodiac Seat Z301 at the Digital Human Modeling Symposium last June in Bonn, Germany.

# Thermal Comfort and H-Point Optimization for automotive seats

While heated and cooled seats used to be integrated only in luxury cars, a wider range of carmakers now provide such seats for their midrange market as well. For electric and hybrid vehicles, manufacturers increasingly use these types of seats to help manage total energy

consumption. The design of heated seats, as well as their optimization to effectively increase the thermal comfort of the occupant, can be very complex. Each of the interactions between the occupant, the seat cover, the cushion foam, and the heating system has to be taken into account. Furthermore, it is necessary to address the perceived and highly subjective thermal comfort of the occupant. Human models embedded in Virtual Seat Solution 2017 include human thermal modeling and thermal comfort criteria, which are needed to evaluate the effect of a heated seat on the comfort of its occupant. This version also incorporates dedicated functionalities for the heating pad and thermostat design of the seat. Though it is now standard, H-Point prediction

and its optimization are still challenging, especially for innovative seat designs. This latest release of Virtual Seat Solution makes it easier, thanks to dedicated foam material optimization tools.

Seat engineers are now able to design more innovative products by quickly and efficiently exploring creative concepts. The core of this new version is to maintain cost and time effectiveness while offering the best possible seat for every passenger.

For more information on Virtual Seat Solution, please visit: www.esi-group.com/virtual-seat


For more ESI news, visit: www.esi-group.com/press

ESI Group – Media Relations - Delphine

Avomo Evouna

Rescale [www.rescale.com]

Offering industry-leading software platforms and hardware infrastructure for companies to perform scientific and engineering simulations. Providing simulation platforms that empower engineers, scientists, developers, and CIO and IT professionals to design innovative products, develop robust applications, and transform IT into unified, agile environments.



Dinex Reduces Time to Market of Exhaust Systems by 25%

Dinex chose Rescale's ScaleX platform for its ease-of-use and scalability.

**Background and Challenge** Dinex is a Danish designer and manufacturer of exhaust and emissions systems for trucks, buses, and offroad equipment with production and sales facilities in 16 countries across four continents. Their design process relies heavily on simulation of exhaust parts and subsystems, including CFD simulations of conjugate heat fluid to transfer from structure; FEA simulations of thermal stresses on thermal parts; and FEA simulations of structural static and dynamic forces. They run CFD on AVL FIRE and FEA on ANSYS Mechanical. At 4-5 million cells per model, these models are large and typically run for three weeks on their 32core in-house server.

Dinex had a project for a Chinese truck manufacturer to design a new selective catalytic reduction (SCR) exhaust system that would allow the manufacturer's trucks to meet the China 5 emission standards.

The project required a very large model but also had a tight deadline. With only a few weeks to complete the project, Dinex turned to the cloud for big compute resources. The Rescale Solution Dinex considered both investing in a larger in-house server and using Microsoft Azure's cloud.

They decided against the in-house server because it would have taken too long to build, been too expensive, and may not have met their future requirements. Azure provided the flexibility of the cloud, but was too complicated to implement. In contrast, Rescale provided a turnkey solution for both ondemand hardware and pay-per-use software, plus had an easy-to-use workflow. All in all, Dinex chose Rescale's ScaleX platform for its ease-of-use and scalability.

Rescale [www.rescale.com]

For the project, Dinex ran six design optimizations of a multiphase urea spray simulation to improve ammonia uniformity and reduce risk of deposits using AVL FIRE. Each optimization included two simulations in parallel. At four to five million cells, the simulations ran on about 100 cores each. Using Rescale's cloud big compute platform to scale out horizontally, each optimization now takes about three days to run, down from three weeks on their on-premise cluster.

"Our higher productivity will enable us to handle more projects. The Rescale platform makes us more efficient and more attractive to our customers, which then brings us more business and more development projects." Kasper Steen Andersen CAE Manager, Dinex

Results and Benefits Using Rescale's ScaleX platform, Dinex was able to reduce the turnaround time for each optimization from four weeks to one week, equivalent to a 75% reduction in turnaround time. (Each iteration includes making design changes, generating the mesh, setting up the model on ScaleX, running it, viewing results, and making decisions). In

total, this reduced simulation time for the total project by 18 weeks.

#### **Results and Benefits**

Using Rescale's ScaleX platform, Dinex was able to reduce the turnaround time for each optimization from four weeks to one week, equivalent to a 75% reduction in turnaround time. (Each iteration includes making design changes, generating the mesh, setting up the model on ScaleX, running it, viewing results, and making decisions). In total, this reduced simulation time for the total project by 18 weeks.

Accelerated simulation had many material benefits to Dinex's business, including:

- 25% reduction in time-to-market for an exhaust treatment system. The Rescale platform reduced total project time from 18 months to 13.5 months. This allowed Dinex to meet a tight deadline and exceed client expectations.
- Higher project throughput and higher revenue, resulting from their ability to take on additional projects.

Rescale [www.rescale.com]

• More productive staffing. Simulation engineers began to work more efficiently and have greater output when the simulation bottleneck was removed. Dinex leadership plans to hire additional simulation engineers to keep up with higher simulation throughput.

• Increased marketability to customers. Their use of Rescale's cloud solution demonstrates that Dinex is at the forefront of simulation trends, using the industry's latest technologies to yield optimized designs in record time.

©2017 Rescale, Inc., Rescale, Inc. 944 Market Street Suite 300 San Francisco, CA 94102 Produced in the United States of America All Rights Reserved

#### **Events**

#### November 2 @ 8:00 am - 9:00 am PDT

Total Cost of Ownership of Cloud Big Compute vs. On-Premise

#### November 8

Aerospace Simulation Engineering: The Big Issues National Center for Aviation Training, Wichita, KS United States

#### November 8 - November 9

SIMULIA German Regional User Meeting FourSide Hotel, Braunschweig, Germany

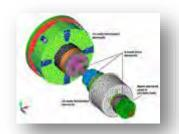
#### November 8 - November 9

3rd Symposium Driving Simulation
Deutsches Zentrum für Luft- und Raumfahrt
(DLR), Braunschweig, Germany

#### November 13 - November 16

SC17

Colorado Convention Center, 700 14th Street Denver, CO 80202 United States Predictive Engineering provides finite element analysis consulting services, software, training and support to a broad range of engineering companies across North America. We strive to exceed client expectations for accuracy, timeliness and knowledge transfer. Our process is both cost-effective and collaborative, ensuring all clients are reference clients.



# **FEA Consulting Services**

Predictive Engineering brings to bear more than 20 years of finite element analysis FEA consulting experience

We have direct and validated experience in detailed stress analysis, linear dynamics (normal modes, sin sweep, PSD or seismic analysis), ASME Section VIII, Div. 2 pressure vessel analysis from heat exchangers to NQA-1 nuclear and likewise, from construction to transportation, nonlinear contact analysis for complicated assemblies and plastic thread design, high-power transmissions and gear assemblies, off-shore oil patch winches, top drives, and many other fields.

We have also been active in the renewable energy field with complete mechanical stress and dynamic analysis of wind turbine systems, solar panels and photovoltaic systems. We live and breathe FEA analysis and our experience has been earned the hard way by having our models validated in test and in service for over 20 years.

Our work portfolio ranges from deep-diving submarines to large motor home chassis analysis to USAF satellites. The only commonality in our FEA consulting work is that every project has passed our clients' requirements with flying colors.

Among the many FEA Case Studies on our website

# Seismic Analysis of Stationary Mechanical Equipment

Analysis: FEA Objective:

A seismic study of the base frame for a 20,000 lb electron microscope (see Figure 1) was performed to ensure that the structure would meet ASCE 7 (American Society of Civil Engineers) and IBU (International Building Code) seismic standards.

# Cold-Spinning of Engines via the Perfect Drivetrain: Static and Eigenvalue Analysis

Analysis: FEA Objective:

When new car or truck engines are manufactured, a cold spin-up test is often performed. During this test, the engine is spun while vibration transducers, accelerometers and pressure gauges measure the engine's performance.

# **Materials Sciences Corporation**

[www.materials-sciences.com]

Providing engineering services to the composites industry since 1970. During this time, we have participated in numerous programs that demonstrate our ability to: perform advanced composite design, analysis and testing; provide overall program management; work in a team environment; and transition new product development to the military and commercial sectors.

MAT162 Workshop Courses: Wednesday, Nov 15, 2017 - 9am - 5pm

**Short Course:** Progressive Composite Damage Modeling in LS-Dyna Using MAT162

Presented: Bazle Z. (Gama) Haque, PhD, Senior Scientist,

Univ. of Delaware Ctr for Composite Materials (UD-CCM)

Assistant Prof. of Mechanical Engineering, Univ. of Delaware, Newark, De

Center for Composite Materials - Univ. of Delaware

www.ccm.udel.edu/software/mat162/

MAT162 is a material model for use in LS-DYNA that may be used to simulate the onset and progression of damage in unidirectional and orthotropic fabric composite continua due to 3D stress fields. This failure model can be used to effectively simulate fiber dominated failures, matrix damage, and

includes a stress-based delamination failure criterion. This approach to predicting interlaminar failure is advantageous in cases when locations of delamination sites (i.e., interlaminar crack initiation surfaces) cannot be anticipated.

#### **Examples are located at** www.ccm.udel.edu/software/mat162/examples /

Example 1:


Sphere Impact on a Composite Laminate

Example 2:

Sphere Impact on a Perfectly Clamped Composite Plate

Example 3:

Sphere Impact on Elliptical Carbon/Epoxy Tube



High Velocity Impact of Square Plate using MAT161/162

www.youtube.com/watch?v=NgjncjfLKGw

# **China FEA News – Events - Participants**




















FEA Information China - For Sign Up or to offer Articles Contact: Editors: Yanhua Zhao - Yanhua@feainformation.com

# YouTube Choices for the Month & Gallery

Author: Marsha Victory <a href="mv@feainformation.com">mv@feainformation.com</a>

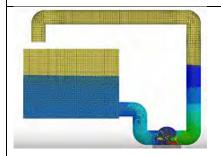
If you upload an LS-DYNA YouTube video please let me know so I can showcase it.

# For a 30-day, no obligation to purchase contact <a href="mailto:sales@lstc.com">sales@lstc.com</a>



# LS-DYNA SPH: Performance of different SPH formulations for wave propagation

The traditional (form 0), renormalized (form 1) and MLS-based (form 12) SPH formulations implemented in LS-Dyna are compared to an analytical solution.



# LS-DYNA SPH: Flexible impeller pump simulation, Blender visualization.

https://www.youtube.com/watch?v=HHbZfzxeXGE

SPH simulation performed in LS-Dyna, surface generated in Paraview, and rendered in Blender through VisualSPHysics.

In order to find the input decks, please visit:

http://www.dynaexamples.com/
See all DYNA conference publications at :
http://www.dynalook.com/



Published Conference Papers from participants of the following educational institutions.

Papers are located at www.dynalook.com

- Aalborg University
- Bergen University College
- Brown University
- · Chongqing University
- Cité Universitaire
- Clemson University
- Cranfield University
- De Montfort University
- Gazi University
- Gdańsk University of Technology
- George Mason University
- Glasgow Caledonian University
- Helsinki University of Technology
- Hunan University
- · Kazan State University, Russia
- · Kettering University
- King Mongkut's University of North Bangkok
- · King Saud University
- Konkuk University
- Konkuk University
- Konkuk University
- Konkuk University
- Kumamoto University
- Laval University

- Linköping University
- Linköping University
- · Luleå University of Technology
- Marquette University
- Michigan State University
- Moscow State University
- National Research Nuclear University
- North Carolina A & T State University
- Norwegian University of Science and Technology
- Nottingham Trent University
- · Ohio State University
- Ohio University
- Padova University
- · Queen Mary University of London
- Russia Saint Petersburg State
   Polytechnical University, Russia
- · RWTH Aachen/University of Agder
- · Ryerson University
- Second University of Naples
- · Shanghai Jiaotong University
- South-Ural State University
- St.Petersburg State Polytechnical University
- Strasbourg University

# **Educational Institutions - LS-DYNA**

- Technical University Munich
- Technical University of Koszalin
- · Technical University, Riga
- Texas A&M University
- The George Washington University
- The Johns Hopkins University Baltimore
- The Ohio State University
- · The University of Bolton, UK
- · The University of British Columbia
- The University of British Columbia
- The University of Mississippi
- The University of Texas at Austin
- TOBB University of Economics and Technology
- · Universite de Lille
- · University Edinburgh
- University of Akron
- · University of Alabama at Birmingham
- · University of Applied Sciences, Aalen
- · University of Bristol
- · University of California at Berkeley
- · University of California, San Diego
- · University of Central Florida, Orlando
- · University of Cincinnati

- University of Kassel
- University of Liverpool
- University of Liverpool
- University of Maribor
- University of Maribor, Slovenia
- · University of Massachusetts Lowell
- · University of Missouri
- · University of Naples "Federico II
- · University of Nebraska-Lincoln
- · University of Nizhniy Novgorod
- University of Pittsburgh
- University of Pretoria
- · University of Sheffield
- University of Surrey
- University of Toronto
- University of Turin
- University of Warwick
- University of Waterloo
- University of Windsor
- · University of Wolverhampton
- Washington State University
- · Wayne State University

# **AUTOMOTIVE NEWS & EVENTS**

# **Editor: Dilip Bhalsod**

The purpose of this section is to provide a place, for our automotive readers, to share news and events relative to their company and/or products.

The criteria for submitting information is as follows:

- It has to be public information
- Published on the Internet
- · Be automotive informational, or human interest.
- · We do not accept financial quarterly information

We would welcome the opportunity to share information about your company with our readership.

You may send Title to your information and the accompanying URL to <a href="mailto:agiac99@aol.com">agiac99@aol.com</a> - Subject Line please use "Automotive News"

Submissions should be received by the  $15^{\text{th}}$  of each month, of the month you want your article placed

Submission publications is at the sole discretion of FEA Information Inc.

The following are copyright© to their respective companies.

### **GM Outlines All-Electric Path to Zero Emissions**



DETROIT — General Motors announced today how it is executing on a major element of its vision of a world with zero crashes, zero emissions and zero congestion, recently announced by GM Chairman and CEO Mary Barra.

"General Motors believes in an all-electric future," said Mark Reuss, General Motors executive vice president of Product Development, Purchasing and Supply Chain. "Although that future won't happen overnight, GM is committed to driving increased usage and acceptance of electric vehicles through nocompromise solutions that meet our customers' needs."

In the next 18 months, GM will introduce two new all-electric vehicles based off learnings from the Chevrolet Bolt EV. They will be the first of at least 20 new all-electric vehicles that will launch by 2023.

Given customers' various needs, getting to a zero emissions future will require more than just battery electric technology. It will require a two-pronged approach to electrification — battery electric and hydrogen fuel cell electric depending on the unique requirements.

GM also introduced SURUS — the Silent Utility Rover Universal Superstructure — a fuel cell powered, four-wheel steer concept vehicle on a heavy-duty truck frame that's driven by two electric motors. With its

capability and flexible architecture, SURUS could be used as a delivery vehicle, truck or even an ambulance — all emissions free.

General Motors Co. (NYSE: GM, TSX: GMM), its subsidiaries and joint venture entities produce and sell vehicles under the Chevrolet, Cadillac, Baojun, Buick, GMC, Holden, Jiefang and Wuling brands. GM has leadership positions in several of the world's most significant automotive markets and is committed to lead the future of personal mobility. More information on the company and its subsidiaries, including OnStar, a global leader in vehicle safety. security information services, found can be http://www.gm.com.

Kevin Kelly. GM Advanced Technology Communications [kevin.m.kelly@gm.com]

Elizabeth Winter, Advanced Technology Communications, General Motors [elizabeth.winter@gm.com]

# **AEROSPACE NEWS & EVENTS**

**Editor: Marnie Azadian** 

The purpose of this section is to provide a place, for our aerospace readers, to share news and events relative to their company and/or products.

The criteria for submitting information is as follows:

- It has to be public information
- · An internet URL
- · Be technical, informational, or human interest.
- We do not accept financial quarterly information

We would welcome the opportunity to share information about your company with our readership.

You may send Title to your information and the accompanying URL to <a href="mailto:agiac99@aol.com">agiac99@aol.com</a> - Subject Line please use "Aerospace News"

Submissions should be received by the 15<sup>th</sup> of each month, of the month you want your article placed. For example: We would need the title of the news or event by December 15<sup>th</sup>, 2015 to be featured in the December 2015 FEA newsletter.

Submission publications is at the sole discretion of FEA Information Inc.

The following are copyright© to their respective companies.

# Mysterious Dimming of Tabby's Star May Be Caused by Dust

**EXCERPT:** 



This illustration depicts a hypothetical uneven ring of dust orbiting KIC 8462852, also known as Boyajian's Star or Tabby's Star.

One of the most mysterious stellar objects may be revealing some of its secrets at last.

Called KIC 8462852, also known as Boyajian's Tabby's Star, the object has Star. or experienced unusual dips in brightness --NASA's Kepler space telescope even observed dimming of up to 20 percent over a matter of days. In addition, the star has had much subtler but longer-term enigmatic dimming trends, with one continuing today. None of this behavior is expected for normal stars slightly more massive than the Sun. Speculations have included the idea that the star swallowed a planet that it is unstable, and a more imaginative theory involves a giant contraption or "megastructure" built by an advanced civilization, which could be harvesting energy from the star and causing its brightness to decrease.

A new study using NASA's Spitzer and Swift missions, as well as the Belgian AstroLAB IRIS observatory, suggests that the cause of the dimming over long periods is likely an uneven dust cloud moving around the star. This flies in the face of the "alien megastructure" idea and the other more exotic speculations.

The smoking gun: Researchers found less dimming in the infrared light from the star than in its ultraviolet light. Any object larger than dust particles would dim all wavelengths of light equally when passing in front of Tabby's Star.

"This pretty much rules out the alien megastructure theory, as that could not explain the wavelength-dependent dimming," said Huan Meng, at the University of Arizona, Tucson, who is lead author of the new study published in The Astrophysical Journal. "We suspect, instead, there is a cloud of dust orbiting the star with a roughly 700-day orbital period."

Why Dust is Likely: We experience the uniform dimming of light often in everyday life: If you go to the beach on a bright, sunny day and sit under an umbrella, the umbrella reduces the amount of sunlight hitting your eyes in all wavelengths. But if you wait for the sunset, the sun looks red because the blue and ultraviolet light is scattered away by tiny particles. The new study suggests the objects causing the long-period dimming of Tabby's Star can be no more than a few micrometers in diameter (about one ten-thousandth of an inch).

From January to December 2016, the researchers observed Tabby's Star in ultraviolet using Swift, and in infrared using Spitzer. Supplementing the space telescopes, researchers also observed the star in visible light during the same period using AstroLAB IRIS, a public observatory with a 27-inch-wide (68 centimeter) reflecting telescope located near the Belgian village of Zillebeke....



#### www.beta-cae.com

# **BETA CAE Systems - ANSA**

An advanced multidisciplinary CAE pre-processing tool that provides all the necessary functionality for full-model build up, from CAD data to ready-to-run solver input file, in a single integrated environment. ANSA is a full product modeler for LS-DYNA, with integrated Data Management and Process Automation. ANSA can also be directly coupled with LS-OPT of LSTC to provide an integrated solution in the field of optimization.

# **BETA CAE Systems μΕΤΑ**

Is multi-purpose post-processor meeting diverging needs from various CAE disciplines. It owes its success to its impressive performance, innovative features and capabilities of interaction between animations, plots, videos, reports and other objects. It offers extensive support and handling of 2D LS-DYNA and 3D results. those compressed including with SCAI's FEMZIP software

### **Solutions for:**

Process Automation - Data Management - Meshing - Durability - Crash & Safety NVH - CFD - Thermal analysis - Optimization - Powertrain

Products made of composite materials - Analysis Tools 
Maritime and Offshore Design - Aerospace engineering - Biomechanics



## **DatapointLabs**

Testing over 1000 materials per year for a wide range of physical properties, DatapointLabs is a center of excellence providing global support to industries engaged in new product development and R&D.

The compary meets the material property needs of CAE/FEA analysts, with a specialized product line, TestPaks®, which allow CAE analysts to easily order material testing for the calibration of over 100 different material models.

DatapointLabs maintains a world-class testing facility with expertise in physical properties of plastics, rubber, food, ceramics, and metals.

# www.datapointlabs.com

Core competencies include mechanical, thermal and flow properties of materials with a focus on precision properties for use in product development and R&D.

Engineering Design Data including material model calibrations for CAE Research Support Services, your personal expert testing laboratory Lab Facilities gives you a glimpse of our extensive test facilities Test Catalog gets you instant quotes for over 200 physical properties.



# **ETA – Engineering Technology Associates**

etainfo@eta.com

# Inventium Suite<sup>TM</sup>

Inventium Suite<sup>TM</sup> is an enterprise-level CAE software solution, enabling concept to product. Inventium's first set of tools will be released soon, in the form of an advanced Pre & Post processor, called PreSys.

Inventium's unified and streamlined product architecture will provide users access to all of the suite's software tools. By design, its products will offer a high performance modeling and post-processing system, while providing a robust path for the integration of new tools and third party applications.

# **PreSys**

Inventium's core FE modeling toolset. It is the successor to ETA's VPG/PrePost and FEMB products. PreSys offers an easy to use interface, with drop-down menus and toolbars,

#### www.eta.com

increased graphics speed and detailed graphics capabilities. These types of capabilities are combined with powerful, robust and accurate modeling functions.

#### **VPG**

Advanced systems analysis package. VPG delivers a unique set of tools which allow engineers to create and visualize, through its modules-structure, safety, drop test, and blast analyses.

#### **DYNAFORM**

Complete Die System Simulation Solution. The most accurate die analysis solution available today. Its formability simulation creates a "virtual tryout", predicting forming problems such as cracking, wrinkling, thinning and spring-back before any physical tooling is produced



#### Latest Release is ESI Visual-Environment 12.0

# **ESI Group**

**Visual-Environment** is an integrative simulation platform for simulation tools operating either concurrently or standalone for various solver. Comprehensive and integrated solutions for meshing, pre/post processing, automation and simulation process available within management are same environment enabling seamless execution and automation of tedious workflows. This very open and versatile environment simplifies the work of CAE engineers across the enterprise by facilitating collaboration and data sharing leading to increase of productivity.

Visual-Crash DYNA provides advanced preprocessing functionality for LS-DYNA users, e.g. fast iteration and rapid model revision processes, from data input to visualization for crashworthiness simulation and design. It ensures quick model browsing, advanced mesh editing capabilities and rapid graphical assembly of system models. Visual-Crash DYNA allows graphical creation, modification and deletion of LS-DYNA entities. It comprises tools for checking model quality and simulation parameters prior to launching calculations with the solver. These

#### www.esi-group.com

tools help in correcting errors and fine-tuning the model and simulation before submitting it to the solver, thus saving time and resources. Several high productivity tools such as advanced dummy positioning, seat morphing, belt fitting and airbag folder are provided in **Visual-Safe**, a dedicated application to safety utilities.

**Visual-Mesh** is a complete meshing tool supporting CAD import, 1D/2D/3D meshing and editing for linear and quadratic meshes. It supports all meshing capabilities, like shell and solid automesh, batch meshing, topo mesh, layer mesh, etc. A convenient Meshing Process guides you to mesh the given CAD component or full vehicle automatically.

Visual-Viewer built on a multi-page/multi-plot environment, enables data grouping into pages and plots. The application allows creation of any number of pages with up to 16 windows on a single page. These windows can be plot, animation, video, model or drawing block windows. Visual-Viewer performs automated tasks and generates customized reports and thereby increasing engineers' productivity.



#### Latest Release is ESI Visual-Environment 12.0

# **ESI Group**

**Visual-Process** provides a whole suite of generic templates based on LS-DYNA solver (et altera). It enables seamless and interactive process automation through customizable LS-DYNA based templates for automated CAE workflows.

All generic process templates are easily accessible within the unique framework of Visual-Environment and can be customized upon request and based on customer's needs.

**Visual** *DSS* is a framework for Simulation Data and Process Management which connects with Visual-Environment and supports product

# www.esi-group.com

engineering teams, irrespective of their geographic location, to make correct and realistic decisions throughout the virtual Visual DSS prototyping phase. supports seamless connection with various CAD/PLM systems to extract the data required for building virtual tests as well as building and chaining several virtual tests upstream and downstream to achieve an integrated process. It enables the capture, storage and reuse of enterprise knowledge and best practices, as well as the automation of repetitive and cumbersome tasks virtual prototyping process, propagation of engineering changes or design changes from one domain to another.



#### **JSOL Corporation**

### www.jsol.co.jp/english/cae/

#### **HYCRASH**

Easy-to-use one step solver, for Stamping-Crash Coupled Analysis. HYCRASH only requires the panels' geometry to calculate manufacturing process effect, geometry of die are not necessary. Additionally, as this is target to usage of crash/strength analysis, even forming analysis data is not needed. If only crash/strength analysis data exists and panel ids is defined. HYCRASH extract panels to calculate it's strain, thickness, and map them to the original data.

#### JSTAMP/NV

As an integrated press forming simulation system for virtual tool shop

the JSTAMP/NV meets the various industrial needs from the areas of automobile, electronics, iron and steel, etc. The JSTAMP/NV gives satisfaction to engineers, reliability to products, and robustness to tool shop via the advanced technology of the JSOL Corporation.

#### **JMAG**

JMAG uses the latest techniques to accurately model complex geometries, material properties, and thermal and structural phenomena associated with electromagnetic fields. With its excellent analysis capabilities, JMAG assists your manufacturing process



# Livermore Software Technology Corp.

#### LS-DYNA

A general-purpose finite element program capable of simulating complex real world problems. It is used by the automobile, aerospace, construction, military, manufacturing, and bioengineering industries. LS-DYNA is optimized for shared and distributed memory Unix, Linux, and Windows based, platforms, and it is fully QA'd by LSTC. The code's origins lie in highly nonlinear, transient dynamic finite element analysis using explicit time integration.

**LS-PrePost:** An advanced pre and post-processor that is delivered free with LS-DYNA. The user interface is designed to be both efficient and intuitive. LS-PrePost runs on Windows, Linux, and Macs utilizing OpenGL graphics to achieve fast rendering and XY plotting.

**LS-OPT:** LS-OPT is a standalone Design Optimization and Probabilistic Analysis package with an interface to LS-DYNA. The graphical preprocessor LS-OPTui facilitates

# www.lstc.com

definition of the design input and the creation of a command file while the postprocessor provides output such as approximation accuracy, optimization convergence, tradeoff curves, anthill plots and the relative importance of design variables.

LS-TaSC: A Topology and Shape Computation tool. Developed for engineering analysts who need to optimize structures, LS-TaSC works with both the implicit and explicit solvers of LS-DYNA. LS-TaSC handles topology optimization of large non-linear problems, involving dynamic loads and contact conditions.

#### **LSTC Dummy Models:**

Anthropomorphic Test Devices (ATDs), as known as "crash test dummies", are life-size mannequins equipped with sensors that measure forces, moments, displacements, and accelerations.

**LSTC Barrier Models:** LSTC offers several Offset Deformable Barrier (ODB) and Movable Deformable Barrier (MDB) model.



# **Material Sciences Corporation**

Materials Sciences Corporation has provided engineering services to the composites industry since 1970. During this time, we have participated in numerous programs demonstrate our ability to: perform advanced composite design, analysis and testing; provide overall program management; work in a team environment; and transition new product development to the military and commercial sectors. MSC's corporate mission has expanded beyond basic research and development now to include transitioning its proprietary technologies from the research lab into innovative new products. This commitment is demonstrated through increased staffing and a more than 3-fold expansion of facilities to allow in-house manufacturing and testing of advanced composite materials and structures

Materials Sciences Corporation (MSC) MAT161/162 - enhanced features have been added to the Dynamic Composite Simulator module of LS-DYNA.

This enhancement to LS-DYNA, known as MAT161/162, enables the most effective and accurate dynamic progressive failure modeling of composite structures to enable the most effective and accurate dynamic progressive

#### info@materials-sciences.com

failure modeling of composite structures currently available.

# MSC/LS-DYNA Composite Software and Database -

**Fact Sheet:** <a href="http://www.materials-sciences.com/dyna-factsheet.pdf">http://www.materials-sciences.com/dyna-factsheet.pdf</a>

- MSC and LSTC have joined forces in developing this powerful composite dynamic analysis code.
- For the first time, users will have the enhanced ability to simulate explicit dynamic engineering problems for composite structures.
- The integration of this module, known as 'MAT 161', into LS-DYNA allows users to account for progressive damage of various fiber, matrix and interply delamination failure modes.
- Implementing this code will result in the ability to optimize the design of composite structures, with significantly improved survivability under various blast and ballistic threats.

MSC's LS-DYNA module can be used to characterize a variety of composite structures in numerous applications—such as this composite hull under blast



# Oasys Ltd. LS-DYNA Environment

The Oasys Suite of software is exclusively written for LS-DYNA® and is used worldwide by many of the largest LS-DYNA® customers. The suite comprises of:

# **Oasys PRIMER**

# Key benefits:

- Pre-Processor created specifically for LS-DYNA®
- Compatible with the latest version of LS-DYNA®
- · Maintains the integrity of data
- Over 6000 checks and warnings many auto-fixable
- Specialist tools for occupant positioning, seatbelt fitting and seat squashing (including setting up presimulations)
- Many features for model modification, such as part replace
- Ability to position and depenetrate impactors at multiple locations and produce many input decks

### www.oasys-software.com/dyna

- automatically (e.g. pedestrian impact, interior head impact)
- Contact penetration checking and fixing
- Connection feature for creation and management of connection entities.
- Support for Volume III keywords and large format/long labels
- Powerful scripting capabilities allowing the user to create custom features and processes

www.oasys-software.com/dyna

#### **Oasys D3PLOT**

### Key benefits:

- Powerful 3D visualization postprocessor created specifically for LS-DYNA®
- · Fast, high quality graphics
- Easy, in-depth access to LS-DYNA® results
- Scripting capabilities allowing the user to speed up post-processing, as well as creating user defined data components



# Oasys T/HIS

# Key benefits:

- Graphical post-processor created specifically for LS-DYNA®
- Automatically reads all LS-DYNA® results
- Wide range of functions and injury criteria
- Easy handling of data from multiple models
- Scripting capabilities for fast postprocessing

# Oasys REPORTER

# Key benefits:

- Automatic report generation tool created specifically for LS-DYNA®
- Automatically post-process and summarize multiple analyses
- Built-in report templates for easy automatic post-processing of many standard impact tests



Predictive Engineering provides finite element analysis consulting services, software, training and support to a broad range of engineering companies across North America. We strive to exceed client expectations for accuracy, timeliness and knowledge transfer. Our process is both cost-effective and collaborative, ensuring all clients are reference clients.

Our mission is to be honest brokers of information in our consulting services and the software we represent.

# **Our History**

Since 1995, Predictive Engineering has continually expanded its client base. Our clients include many large organizations and industry leaders such as SpaceX, Nike, General Electric, Navistar, FLIR Systems, Sierra Nevada Corp, Georgia-Pacific, Intel, Messier-Dowty and more. Over the years, Predictive Engineering has successfully completed more than 800 projects, and has set itself apart on its strong FEA, CFD and LS-DYNA consulting services.



#### Shanghai Hengstar

Center of Excellence: Hengstar Technology is the first LS-DYNA training center of excellence in China. As part of its expanding commitment to helping CAE engineers in China, Hengstar Technology will continue to organize high level training courses, seminars, workshops, forums etc., and will also continue to support CAE events such as: China CAE Annual Conference; China Conference of Automotive Safety Technology; International Forum of Automotive Traffic Safety in China; LS-DYNA China users conference etc.

On Site Training: Hengstar Technology also provides customer customized training programs on-site at the company facility. Training is tailored for customer needs using LS-DYNA such as material test and input keyword preparing; CAE process automation with customized script program; Simulation result correlation with the test result; Special topics with new LS-DYNA features etc..

#### www.hengstar.com

Distribution & Support: Hengstar distributes and supports LS-DYNA, LS-OPT, LS-Prepost, LS-TaSC, LSTC FEA Models; Hongsheng Lu, previously was directly employed by LSTC before opening his distributorship in China for LSTC software. Hongsheng visits LSTC often to keep update on the latest software features.

Hengstar also distributes and supports d3View; Genesis, Visual DOC, ELSDYNA; Visual-Crash Dyna, Visual-Process, Visual-Environment; EnkiBonnet; and DynaX & MadyX etc.

#### Consulting

As a consulting company, Hengstar focuses on LS-DYNA applications such as crash and safety, durability, bird strike, stamping, forging, concrete structures, drop analysis, blast response, penetration etc with using LS-DYNA's advanced methods: FEA, ALE, SPH, EFG, DEM, ICFD, EM, CSEC.



Lenovo www.lenovo.com

Lenovo is a USD39 billion personal and enterprise technology company, serving customers in more than 160 countries.

Dedicated to building exceptionally engineered PCs, mobile Internet devices and servers spanning entry through supercomputers, Lenovo has built its business on product innovation, a highly efficient global supply

chain and strong strategic execution. The company develops, manufactures and markets reliable, high-quality, secure and easy-to-use technology products and services.

Lenovo acquired IBM's x86 server business in 2014. With this acquisition, Lenovo added award-winning System x enterprise server portfolio along with HPC and CAE expertise.

Canada Metal Forming Analysis Corp MFAC galb@mfac.com

www.mfac.com

LS-DYNA LS-OPT LS-PrePost LS-TaSC

LSTC Dummy Models LSTC Barrier Models eta/VPG

eta/DYNAFORM INVENTIUM/PreSys

Mexico COMPLX Armando Toledo

www.complx.com.mx / armando.toledo@complx.com.mx

LS-DYNA LS-OPT LS-PrePost

LS-TAsc Barrier/Dummy Models

United DYNAMAX <u>sales@dynamax-inc.com</u>

States www.dynamax-inc.com

LS-DYNA LS-OPT LS-PrePost LS-TaSC

LSTC Dummy Models

LSTC Barrier Models

United Livermore Software Technology Corp sales@lstc.com

LSTC www.lstc.com

States

LS-DYNA LS-OPT LS-PrePost LS-TaSC

LSTC Dummy Models LSTC Barrier Models TOYOTA THUMS

**United States** 

ESI Group N.A info@esi-group.com

www.esi-group.com

**PAM-STAMP** 

QuikCAST SYSWELD PAM-COMPOSITES CEM One

VA One CFD-ACE+ ProCAST

Weld Planner Visual-Environment IC.IDO

United Engineering Technology Associates – <a href="mailto:etainfo@eta.com">etainfo@eta.com</a>

States ETA www.eta.com

INVENTIUM/PreSy NISA VPG LS-DYNA

LS-OPT DYNAform

United Predictive Engineering george.laird@predictiveengineering.com

**States** www.predictiveengineering.com

FEMAP NX Nastran LS-DYNA LS-OPT

LS-PrePost LS-TaSC LSTC Dummy Models

LSTC Barrier Models

France DynaS+ v.lapoujade@dynasplus.com

www.dynasplus.com Oasys Suite

LS-DYNA LS-OPT LS-PrePost LS-TaSC

DYNAFORM VPG MEDINA

LSTC Dummy Models

LSTC Barrier Models

France DYNAmore France SAS sales@dynamore.eu

www.dynamore.eu

LS-DYNA, LS-OPT Primer DYNAFORM

LS-PrePost

DSDM Products LSTC Dummy Models FEMZIP

LSTC Barrier Models DIGIMAT

Germany CADFEM GmbH lsdyna@cadfem.de

www.cadfem.de

ANSYS LS-DYNA optiSLang

AnyBody

ANSYS/LS-DYNA

Distribution/	Consulting	Europe	Distri	bution/Consulting
Germany	DYNAmore GmbH	Ī	uli.franz@dynamor	r <u>e.de</u>
	www.dynamore.de			
	PRIMER	LS-DYNA	FTSS	VisualDoc
	LS-OPT	LS-PrePost	LS-TaSC	DYNAFORM
	Primer	FEMZIP	GENESIS	Oasys Suite
	TOYOTA THUMS		LSTC Dummy & B	arrier Models
The Netherlands	Infinite Simulation S	Systems B.V	j.mathijssen@infinit	e.nl
	www.infinite.nl			
	ANSYS Products	CivilFem	CFX	Fluent
	LS-DYNA	LS-PrePost	LS-OPT	LS-TaSC
Russia	STRELA	<u>int</u>	fo@dynarussia.com	

LS-TaSC

LS-OPT

LSTC Barrier Models

LS-DYNA

LSTC Dummy Models

LS-PrePost

<b>Distribution</b>	/Consulting	Eur	ope Distr	ibution/Consulting
Spain	DYNAmore Franc	e SAS	sales@dynamore.eu	
	www.dynamore.eu			
	LS-DYNA, LS-OPT	Γ LS-PrePost	Primer	DYNAFORM
	DSDM Products		LSTC Dummy Models	FEMZIP
	LSTC Barrier Mode	els	DIGIMAT	
Sweden	DYNAmore Nord	ic	marcus.redhe@dynamo	<u>ore.se</u>
	www.dynamore.se		Oasys Suite	
	ANSA	μΕΤΑ	LS-DYNA	LS-OPT
	LS-PrePost	LS-TaSC	FastFORM	DYNAform
	FormingSuite		LSTC Dummy Models	
			LSTC Barrier Models	
Switzerland	DYNAmoreSwiss	GmbH	info@dynamore.ch	
	www.dynamore.ch	<u>.</u>		
	LS-DYNA		LS-OPT	LS-PrePost
	LS-TaSC		LSTC Dummy Models	& Barrier Models
UK	Ove Arup & Partners	dyna.sales@ arup.com	_	
	www.oasys-softwa	re.com/dyna	TOYOTA THUMS	
	LS-DYNA		LS-OPT	LS-PrePost
	LS-TaSC		PRIMER	D3PLOT T/
	REPORTER	SHELL	FEMZIP	HYCRASH
	DIGIMAT	Simpleware	LSTC Dummy Mode	els
			LSTC Barrier Models	S

<b>T</b> .	4 • 1	4.	10	П.	4 •
II JTC1	TT N	TTIM	n/Coi	าตาม	rmσ
	ши				

Asia pacific

**Distribution/Consulting** 

China	ETA – China www.eta.com/cn		lma@eta.com.cn	
	Inventium	VPG	DYNAFORM	NISA
	LS-DYNA	LS-OPT	LSTC Dummy Models	LS-PrePost
			LSTC Barrier Models	LS-TaSC
China	Oasys Ltd. China		de-long.ge@arup.com	
	www.oasys-software.com	<u>m/dyna</u>		
	PRIMER D3PLOT	HYCRASH	T/HIS REPORTER	SHELL
	LS-DYNA	LS-OPT	LSTC Dummy Models	LS-PrePost
	DIGIMAT	FEMZIP	LSTC Barrier Models	LS-TaSC
China	Shanghai Hengstar Te	chnology	info@hengstar.com	
	www.hengstar.com			
	LS-DYNA	LS-TaSC	LSTC Barrier Models	D3VIEW
	LS-PrePOST	LS-OPT	LSTC Dummy Models	
	Genesis	VisualDoc		ELSDYNA
	Visual-Crahs DYNA	Visual-Proeces		DynaX & MadyX
_	Enki Bonnet	Visual Environ	ement	

India Oasys Ltd. India <a href="mailto:lavendra.singh@arup.com">lavendra.singh@arup.com</a>

www.oasys-software.com/dyna

PRIMER D3PLOT T/HIS

LS-OPT LSTC Dummy Models LS-PrePost

LS-DYNA LSTC Barrier Models LS-TaSC

India Kaizenat Technologies Pvt. Ltd <a href="mailto:support@kaizenat.com">support@kaizenat.com</a>

http://kaizenat.com/

LS-DYNA LS-OPT LSTC Dummy Models LS-PrePost

Complete LS-DYNA suite of products LSTC Barrier Models LS-TaSC

Distribu	tion/Consulting	Asia Pacific	Distributi	on/Consulting
Japan	CTC	LS-dyna@ctc-g.co.	jp	
	www.engineering-eye.com			
	LS-DYNA	LS-OPT	LS-PrePost	LS-TaSC
	LSTC Dummy Models	LSTC Barrier Models	CmWAVE	
Japan	JSOL			
	www.jsol.co.jp/english/cae		Oasys Suite	
	JSTAMP	HYCRASH	JMAG	
	LS-DYNA	LS-OPT	LS-PrePost	LS-TaSC
	LSTC Dummy Models	LSTC Barrier Models	TOYOTA TH	UMS
Japan	FUJITSU			
_	http://www.fujitsu.com/jp/se	olutions/business-technolo	gy/tc/sol/	
	LS-DYNA	LS-OPT	LS-PrePost	LS-TaSC
	LSTC Dummy Models	LSTC Barrier Models	CLOUD Servi	ices
Japan	LANCEMORE	info@lancemore.jp		
	www.lancemore.jp/index_er	n.html		
	Consulting			
	LS-DYNA	LS-OPT	LS-PrePost	LS-TaSC
	LSTC Dummy Models	LSTC Barrier Models		
Japan	Terrabyte	English:		
	www.terrabyte.co.jp	www.terrabyte.co	o.jp/english/index	<u>.htm</u>
	Consulting			
	LS-DYNA	LS-OPT	LS-PrePost	LS-TaSC
	LSTC Dummy Models	LSTC Barrier Models	AnyBody	

Distributi	on/Consulting	Asia Pacific	Distribution	on/Consulting
Korea	THEME	wschung7@gmail.co	<u>om</u>	
	www.lsdyna.co.kr		Oasys Suite	
	LS-DYNA	LS-OPT	LS-PrePost	LS-TaSC
	LSTC Dummy Models	LSTC Barrier Models	eta/VPG	Planets
	eta/DYNAFORM	FormingSuite	Simblow	TrueGRID
	JSTAMP/NV	Scan IP	Scan FE	Scan CAD
	FEMZIP			
Korea	KOSTECH	young@kostech.co.l	<u>(r</u>	
	www.kostech.co.kr			
	LS-DYNA	LS-OPT	LS-PrePost	LS-TaSC
	LSTC Dummy Models	LSTC Barrier Models	eta/VPG	FCM
	eta/DYNAFORM	DIGIMAT	Simuform	Simpack
	AxStream	TrueGrid	FEMZIP	

Taiwan AgileSim Technology Corp.

www.agilesim.com.tw

LS-DYNA LS-OPT LS-PrePost LS-TaSC

LSTC Dummy Models LSTC Barrier Models eta/VPG FCM

Taiwan Flotrend

www.flotrend.com.tw

LS-DYNA LS-OPT LS-PrePost LS-TaSC

LSTC Dummy Models LSTC Barrier Models eta/VPG FCM

Taiwan SiMWARE Inc..

www.simware.com.tw

LS-DYNA LS-OPT LS-PrePost LS-TaSC

LSTC Dummy Models LSTC Barrier Models eta/VPG FCM

Contact: JSOL Corporation Engineering Technology Division <a href="mailto:cae-info@sci.jsol.co.jp">cae-info@sci.jsol.co.jp</a>



Cloud computing services
for
JSOL Corporation LS-DYNA users in Japan

JSOL Corporation is cooperating with chosen cloud computing services

JSOL Corporation, a Japanese LS-DYNA distributor for Japanese LS-DYNA customers.

LS-DYNA customers in industries / academia / consultancies are facing increased needs for additional LS-DYNA cores

In calculations of optimization, robustness, statistical analysis, we find that an increase in cores of LS-DYNA are needed, for short term extra projects or cores.

JSOL Corporation is cooperating with some cloud computing services for JSOL's LS-DYNA users and willing to provide short term license.

This service is offered to customers using Cloud License fee schedule, the additional fee is less epensive than purchasing yearly license.

The following services are available (only in Japanese). HPC OnLine:

NEC Solution Innovators, Ltd. http://jpn.nec.com/manufacture/machinery/hpc\_online/

#### **Focus**

Foundation for Computational Science <a href="http://www.j-focus.or.jp">http://www.j-focus.or.jp</a>

Platform Computation Cloud CreDist.Inc.

#### **PLEXUS CAE**

Information Services International-Dentsu, Ltd. (ISID) https://portal.plexusplm.com/plexus-cae/

#### **SCSK Corporation**

 $\underline{http://www.scsk.jp/product/keyword/keyword07.html}$ 

#### **Rescale Cloud Simulation Platform**

#### www.rescale.com



**Rescale: Cloud Simulation Platform** 

#### The Power of Simulation Innovation

We believe in the power of innovation. Engineering and science designs and ideas are limitless. So why should your hardware and software be limited? You shouldn't have to choose between expanding your simulations or saving time and budget.

Using the power of cloud technology combined with LS-DYNA allows you to:

- · Accelerate complex simulations and fully explore the design space
- Optimize the analysis process with hourly software and hardware resources
- · Leverage agile IT resources to provide flexibility and scalability

#### True On-Demand, Global Infrastructure

Teams are no longer in one location, country, or even continent. However, company data centers are often in one place, and everyone must connect in, regardless of office. For engineers across different regions, this can

cause connection issues, wasted time, and product delays.

Rescale has strategic/technology partnerships with infrastructure and software providers to offer the following:

- · Largest global hardware footprint GPUs, Xeon Phi, InfiniBand
- · Customizable configurations to meet every simulation demand
- · Worldwide resource access provides industry-leading tools to every team
- Pay-per-use business model means you only pay for the resources you use
- $\cdot$  True on-demand resources no more queues

# ScaleX Enterprise: Transform IT, Empower Engineers, Unleash Innovation

The ScaleX Enterprise simulation platform provides scalability and flexibility to companies while offering enterprise IT and management teams the opportunity to expand and empower their organizations.

## **Rescale Cloud Simulation Platform**

ScaleX Enterprise allows enterprise companies to stay at the leading edge of computing technology while maximizing product design and accelerating the time to market by providing:

- · Collaboration tools
- · Administrative control
- · API/Scheduler integration
- · On-premise HPC integration

#### **Industry-Leading Security**

Rescale has built proprietary, industry-leading security solutions into the platform, meeting the

needs of customers in the most demanding and competitive industries and markets.

- Manage engineering teams with user authentication and administrative controls
- Data is secure every step of the way with end-to-end data encryption
- · Jobs run on isolated, kernel-encrypted, private clusters
- Data centers include biometric entry authentication
- · Platforms routinely submit to independent external security audits

Rescale maintains key relationships to provide LS-DYNA on demand on a global scale. If you have a need to accelerate the simulation process and be an innovative leader, contact Rescale or the following partners to begin running LS-DYNA on Rescale's industry-leading cloud simulation platform.

#### LSTC - DYNAmore GmbH JSOL Corporation

Rescale, Inc. - 1-855-737-2253 (1-855-RESCALE) - info@rescale.com

944 Market St. #300, San Francisco, CA 94102 USA

## **ESI Cloud Based Virtual Engineering Solutions**

www.esi-group.com



ESI Cloud offers designers and engineers cloudbased computer aided engineering (CAE) solutions across physics and engineering disciplines.

ESI Cloud combines ESI's industry tested virtual engineering solutions integrated onto ESI's Cloud Platform with browser based modeling,

# With ESI Cloud users can choose from two basic usage models:

- An end-to-end SaaS model: Where modeling, multi-physics solving, results visualization and collaboration are conducted in the cloud through a web browser.
- A Hybrid model: Where modeling is done on desktop with solve, visualization and collaboration done in the cloud through a web browser.

#### **Virtual Performance Solution:**

ESI Cloud offers ESI's flagship Virtual Performance Solution (VPS) for multi-domain performance simulation as a hybrid offering on its cloud platform. With this offering, users can harness the power of Virtual Performance Solution, leading multi-domain CAE solution for virtual engineering of crash, safety, comfort, NVH (noise, vibration and harshness), acoustics, stiffness and durability.

In this hybrid model, users utilize VPS on their desktop for modeling including geometry, meshing and simulation set up. ESI Cloud is then used for high performance computing with an integrated visualization and real time collaboration offering through a web browser.

# The benefits of VPS hybrid on ESI Cloud include:

- Running large concurrent simulations on demand
- On demand access to scalable and secured cloud HPC resources
- Three tiered security strategy for your data
- Visualization of large simulation data sets
- Real-time browser based visualization and collaboration
- Time and cost reduction for data transfer between cloud and desktop environments
- Support, consulting and training services with ESI's engineering teams

## **ESI Cloud Based Virtual Engineering Solutions**

www.esi-group.com

#### **VPS On Demand**

ESI Cloud features the Virtual Performance Solution (VPS) enabling engineers to analyze and test products, components, parts or material used in different engineering domains including high velocity crash and impact, occupant safety, NVH and interior acoustics, static and dynamic load cases. The solution enables VPS users to overcome hardware limitations and to drastically reduce their simulation time by running on demand very large concurrent simulations that take advantage of the flexible nature of cloud computing.

## **Key solution capabilities:**

- Access to various physics for multidomain optimization
- Flexible hybrid model from desktop to cloud computing
- On demand provisioning of hardware resources
- Distributed parallel processing using MPI (Message Passing Interface) protocol
- Distributed parallel computing with 10 Gb/s high speed interconnects

#### **Result visualization**

ESI Cloud deploys both client-side and server-side rendering technologies. This enables the full interactivity needed during the simulation workflow along with the ability to handle large data generated for 3D result visualization in the browser, removing the need for time consuming data transfers. Additionally

ESI Cloud visualization engine enables the comparisons of different results through a multiple window user interface design.

#### **Key result visualization capabilities:**

- CPU or GPU based client and server side rendering
- Mobility with desktop like performance through the browser
- 2D/3D VPS contour plots and animations
- Custom multi-window system for 2D plots and 3D contours
- Zooming, panning, rotating, and sectioning of multiple windows

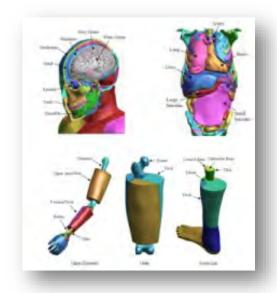
#### Collaboration

To enable real time multi-user and multi company collaboration, ESI Cloud offers extensive synchronous and asynchronous collaboration capabilities. Several users can view the same project, interact with the same model results, pass control from one to another. Any markups, discussions or annotations can be archived for future reference or be assigned as tasks to other members of the team.

#### **Key collaboration capabilities:**

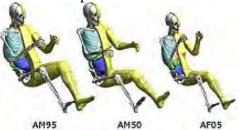
- Data, workflow or project asynchronous collaboration
- Multi-user, browser based collaboration for CAD, geometry, mesh and results models
- Real-time design review with notes, annotations and images archiving and retrieval
- Email invite to non ESI Cloud users for real time collaboration

## **TOYOTA - Total Human Model for Safety - THUMS**

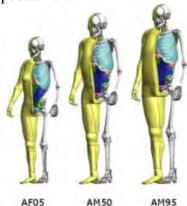


The Total Human Model for Safety, or THUMS®, is a joint development of Toyota Motor Corporation and Toyota Central R&D Labs. Unlike dummy models, which are simplified representation of humans, THUMS represents actual humans in detail, including the outer shape, but also bones, muscles, ligaments, tendons, and internal organs. Therefore, THUMS can be used in automotive crash simulations to identify safety problems and find their solutions.

Each of the different sized models is available as sitting model to represent vehicle occupants



and as standing model to represent pedestrians.



The internal organs were modeled based on high resolution CT-scans.

THUMS is limited to civilian use and may under no circumstances be used in military applications.

LSTC is the US distributor for THUMS. Commercial and academic licenses are available.

For information please contact: <a href="mailto:THUMS@lstc.com">THUMS@lstc.com</a>

THUMS®, is a registered trademark of Toyota Central R&D Labs.

## LSTC - Dummy Models

#### LSTC Crash Test Dummies (ATD)

Meeting the need of their LS-DYNA users for an affordable crash test dummy (ATD), LSTC offers the LSTC developed dummies at no cost to LS-DYNA users.

LSTC continues development on the LSTC Dummy models with the help and support of their customers. Some of the models are joint developments with their partners.

e-mail to: atds@lstc.com

# Models completed and available (in at least an alpha version)

- •Hybrid III Rigid-FE Adults
- •Hybrid III 50th percentile FAST
- •Hybrid III 5th percentile detailed
- Hybrid III 50th percentile detailed
- •Hybrid III 50th percentile standing
- FuroSID 2
- •EuroSID 2re
- SID-IIs Revision D
- •USSID
- •Free Motion Headform
- Pedestrian Legform Impactors

### **Models In Development**

- Hybrid III 95th percentile detailed
- •Hybrid III 3-year-old
- •Hybrid II
- WorldSID 50th percentile
- •THOR NT FAST
- Ejection Mitigation Headform

#### Planned Models

- •FAA Hybrid III
- FAST version of THOR NT
- FAST version of EuroSID 2
- •FAST version of EuroSID 2re
- Pedestrian Headforms
- Q-Series Child Dummies
- •FLEX-PLI

#### LSTC - Barrier Models

Meeting the need of their LS-DYNA users for affordable barrier models, LSTC offers the LSTC developed barrier models at no cost to LS-DYNA users.

LSTC offers several Offset
Deformable Barrier (ODB) and
Movable Deformable Barrier (MDB)
models:

- •ODB modeled with shell elements
- •ODB modeled with solid elements
- •ODB modeled with a combination of shell and solid elements
- MDB according to FMVSS 214 modeled with shell elements
- •MDB according to FMVSS 214 modeled with solid elements

- •MDB according to ECE R-95 modeled with shell elements
- •AE-MDB modeled with shell elements
- •IIHS MDB modeled with shell elements
- •IIHS MDB modeled with solid elements
- •RCAR bumper barrier
- RMDB modeled with shell and solid elements

e-mail to: atds@lstc.com.

## **ESI Group User Forums**

www.esi-group.com

**ESI User Forums** 

7 Nov 2017 - 9 Nov 2017

ESI Forum in Germany 2017

Weimar, Germany

15 Nov 2017 - 16 Nov 2017

PUCA FORUM 2017 Hilton Hotel Tokyo, Japan

22 Nov 2017

ESI Forum in India 2017 Pune, India Training Training



**Participant's Training Classes** 

Webinars

Info Days

**Class Directory** 

## **Class Directory**

Arup	www.oasys-software.com/dyna/en/training
BETA CAE Systems	www.beta-cae.com/training.htm
DYNAmore	www.dynamore.de/en/training/seminars
ESI-Group	https://myesi.esi-group.com/trainings/schedules
ETA	www.eta.com/support2/training-calendar
KOSTECH	www.kostech.co.kr/
LSTC - (corporate)	www.lstc.com/training
LS-DYNA OnLine - (Al Tabiei)	www.LSDYNA-ONLINE.COM

Social Media Social Media



BETA CAE Systems CADFEM

ESI Group Lenovo



BETA CAE Systems ESI Group

ETA CADFEM Lenovo

LINKEDIN

BETA CAE Systems CADFEM

DYNAmore Nordic ETA

**ESI Group** 



YOUTUBE Channel	WebSite URL
BETA CAE Systems	www.beta-cae.com
CADFEM	www.cadfem.de
ESI Group	www.esi-group.com
<u>ETA</u>	www.eta.com
<u>Lancemore</u>	www.lancemore.jp/index_en.html
Lenovo	

## GOOGLE+

BETA CAE Systems	

## LS-DYNA Resource Links

LS-DYNA Multiphysics

YouTube

**Facundo Del Pin** 

https://www.youtube.com/user/980LsDyna

FAQ LSTC

Jim Day

ftp.lstc.com/outgoing/support/FAQ

LS-DYNA Support Site

www.dynasupport.com

LS-OPT & LS-TaSC

www.lsoptsupport.com

LS-DYNA EXAMPLES

www.dynaexamples.com

LS-DYNA CONFERENCE PUBLICATIONS

www.dynalook.com

ATD-DUMMY MODELS

www.dummymodels.com

LSTC ATD MODELS

www.lstc.com/models www.lstc.com/products/models/mailinglist

AEROSPACE WORKING GROUP

http://awg.lstc.com/tiki/tiki-index.php

## Applications - Information for LS-DYNA

# LS-DYNA®, LS-OPT®, LS-PrePost, LS-TASC®, LSTC ATD and Barrier Models

- 12-6-3 months/1 or 2 core license available
- Students, Engineers.
- · NON-COMMERICAL USE

For Information contact: <u>sales@lstc.com</u>

**LS-Run** – **A standalone application** - a new graphical control center to start LS-DYNA simulations with either SMP or MPP - LS-Run has a parametric LS-DYNA command line builder making it easy to create the command and change the most common arguments such as "memory", "ncpu" and the solver executable.

For information contact: nik@dynamore.de

A mobile & web application which is built to help LS-DYNA Users to get instant answers for technical query from global experts.

For information contact: ramesh@kaizenat.com

### LSTC Recent Developments, Features, Updates, News, Presentations

Editor: Yanhua Zhao - yanhua@feainformation.com

For the complete paper please visit: [http://www.lstc.com/new\_features]

#### A Customized Job Manager for Metal Forming Simulations with LS-DYNA

Yuzhong Xiao, Xinhai Zhu, Li Zhang, Houfu Fan - LSTC

#### Introduction

Generally the simulation time of the metal forming analysis is relatively short, but several numerical tryouts would be expected, due to the iterative modification of the forming tools based on the simulation results. Therefore it would be nice to provide a Graphic User Interface (GUI) for the user to manage the simulation jobs effectively (e.g. simplified submission procedures and quick file operations on the results), so that the total time cost could be further reduced. Also among various metal forming simulations, in addition to those with a single keyword file input, jobs that consist of several (e.g. the progressive die forming) or even dozens of sequential simulations (e.g. the iterative springback compensation process), are increasing. Based on these traits, a simple application (Job Manager) has been customized for our metal forming users with the intention to help them manage the simulation jobs.

September

Improvement of Mesh Fusion in LS-DYNA -

H.Fan, X. Zhu, L. Zhang and Y. Xiao

A 3D bond-based peridynamics model for dynamic brittle failure analysis in LS-DYNA®

B. Ren, C.T Wu

August

Conversion between FLD and Stress Triaxial Limit Curve

X. Zhu, L. Zhang, Y. Xiao

A non-orthogonal material model of woven composites in the preforming process -

W. Zhang, H. Ren, B. Liang, D. Zeng, X.Su, J. Dahl, M. Mirdamadi, Q. Zhao, J. Cao

July

Best Fit GUI for Metal Forming in LS-PrePost® 4.5

Q. Yan, X. Zhu, P. Ho, L. Zhang, Y. Xiao - LSTC

Modeling and Numerical Simulation of Afterburning of Thermobaric Explosives In a Closed Chamber

KS Im, G. Cook, Jr., and ZC Zhang - LSTC

## LSTC Recent Developments, Features, Updates, News, Presentations

Editor: Yanhua Zhao - yanhua@feainformation.com

June

Improvement of Sandwich Structure Part Adaptivity in LS-DYNA Xinhai Zhu, Houfu Fan, Li Zhang and Yuzhong Xiao - LSTC

New Inflator Models in LS-DYNA®

Kyoung-Su Im, Zeng-Chan Zhang, and Grant O. Cook, Jr. - LSTC

May

Improvement of Mesh Fusion in LS-DYNA

Houfu Fan, Xinhai Zhu, Li Zhang and Yuzhong Xiao - LSTC

Representative Volume Element (RVE) analysis using LS-DYNA

C.T. Wu, W. Hu LSTC

April

New features of 3D adaptivity in LS-DYNA -

W. Hu LSTC

New Feature: Defining Hardening Curve in LS-DYNA® -

X. Zhu, L. Zhang, Y. Xiao

March

Improvements to One-Step Simulation in LS-DYNA

Xinhai Zhu, Houfu Fan, Li Zhang,

February

LS-DYNA Smooth Particle Galerkin (SPG) Method

C.T. Wu, Y. Guo, W. Hu - LSTC

January

Lancing features in LS-DYNA

Quanqing Yan, Li Zhang, Yuzhong Xiao, Xinhai Zhu, Philip Ho - LSTC