

FEA Information Engineering Solutions Volume 2, Issue 02, February 2013



Inside This Issue

New Section – e-learning & 1-day Seminars

µETA Post-Processor Toolbars

Opportunities in Thailand

Cray Helps Save Rabbits



FEA Information Inc. is a publishing company founded April 2000, incorporated in the State of California July 2000, and first published October 2000. The initial publication, FEA Information News continues today as FEA Information Engineering Solutions. The publication's aim and scope is to continue publishing technical solutions and information, for the engineering community.

FEA Information Inc. Publishes:

FEA Information Engineering Solutions

FEA Information Engineering Journal

FEA Information China Engineering Solutions

FEA Information Engineering Solutions:

A monthly publication in pdf format sent via e-mail, additionally archived on the website FEA Publications. www.feapublications.com

FEA Information China Engineering Solutions

The first edition was published February 2012. It is published in Simplified and Traditional Chinese in pdf format. Published: February, April, June, August, October, December. The China Solutions is archived on the website FEA Publications. www.feapublications.com
To sign up for the Traditional, or Simplified edition write to yanhua@feainformation.com

FEA Information Engineering Journal: ISSN #2167-1273, first published February, 2012 Available on www.feaiej.com

Global Solution Leaders



Platinum Participants



























LANCEMORE Co. www.lancemore.jp/index_en.html

Table of Contents

03	Global Solution Leaders				
04	Table of Contents				
05	Announcements				
06	μΕΤΑ Post-Processor Toolbars for Crash and Safety				
09	Lancemore Co. Update				
10	Opportunities in Thailand				
12	CRAY Helps Save Rabbits				
14	DFETECH introduces SMP version				
16	GOMPUTE On Demand Delivers HPC As A Service				
17	LS-DYNA Support				
18	Solutions Participant				
29	Distribution & Consulting				
41	Cloud Service - LS-DYNA				
42	Training Classes				
51	Events				
56	Social Media Listings				
58	THUMS				
59	GOMPUTE				
62	LS-DYNA Special SMP Pricing				
63	Refence Library				
68	Paul DuBois – Len Schwer New Course Explosives Modeling				
70	LSTC Brochure -One Day Course Series				
77	Al Tabie announces www.lsdyna-online.com				
80	Paper Submission Guidelines FEA Engineering Journal				

Announcements

Special Issue Section for February, March, & April: E-learning - New Courses - One Day Seminars.

LSTC New One Day Seminars - \$100 Students \$50

MI Office	9	CA Office	
03/13	Using the airbag particle method in LS-DYNA.	05/15	ICFD and FSI
04/12	Modeling Warm Forming & Hot Stamping	05/16	ICFD and Conjugate
04/16	ICFD and FSI		Electromagnetism
04/17	ICFD and Conjugate		3
04/18	Electromagnetism		

Dr. Ala Tabiei announces his new website and on line courses

WWW.LSDYNA-ONLINE.COM

Explosives Modeling For Engineers

New LS-DYNA Course by Paul Du Bois & Len Schwer Schedule of future classes and pricing : www.duboisschwertraining.com

FEA Information Engineering Journal has posted Submission Guidelines. Additionally, they are listed on the last pages of this publication.

www.feaiej.com

Sincerely, Marsha Victory, Trent Eggleston FEA Information

μΕΤΑ Post-Processor Toolbars for Crash and Safety

Introduction

The ever-increasing workload and demand to meet strict deadlines has necessitated the automation of modern CAE software. Experience has proven that particularly for crash and safety analyses which can involve hundreds of different runs, the processing of these runs' results and the subsequent generation of a complete report is a very tedious and time-consuming task. Thus, introducing, in this part of the design cycle, software with advanced automation capabilities can have a significant impact on reducing the lead times.

Automation Capabilities in µETA

μΕΤΑ covers the above requirements through an array of advanced automation capabilities which include:

- BETA scripts,
- µETA session files
- User Toolbars

BETA scripts are text codes based on the C programming language which allow for unparalleled model data gathering and process automation.

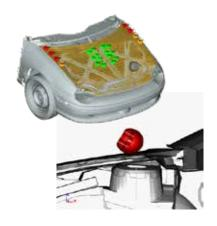
 μ ETA session files are text files. They are a sequence of μ ETA-commands that can be parameterized and executed silently to perform repetitive and time-consuming processes without manual intervention.

User toolbars are custom graphical user interfaces created within μETA , using the dedicated Toolbar Designer. Taking advantage of the automation capabilities of both BETA scripts and μETA sessions, user toolbars can be created as discipline and process-specific to contain only the necessary functions. Additionally, they can be shared between different work-teams.

μETA toolbars

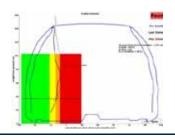
Available with every μETA Post installation, an assortment of default user toolbars can also be accessed by any user of μETA . Particularly, for LS-Dyna and LS-Opt, the user toolbars that exist are the following.

Pedestrian



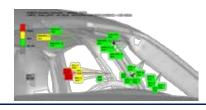
- Headform, legform and upper leg testing
- Custom settings for plots, videos and criteria limits
- User-defined and default fringebars (EuroNCAP grid colors, etc)
- Overview through annotations and mapping of values on the model
- Videos of model clipped by planes or of model sections
- EuroNCAP score calculation
- Automatic pptx/html report creation even in batch mode
- Use of pptx master slide and custom slide layouts

IIHS




- Front Impact : measurement of intrusion into occupant compartment
- Side Impact : measurement of intrusion into occupant compartment around the B-pillar
- Roof Impact : strength-to-weight ratio plot

FMVSS_201U



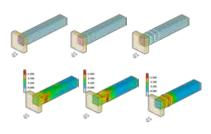
- Automatic creation of pptx report
- 2d plots with HIC value / acceleration to intrusion
- Video animation of the impact

BusRollover



- Calculations according to regulation ECE R66
- Easy definition of the sections where the intrusion will be measured
- Automatic calculation of the intrusion in the survival space at each section

OptimizerSetup



- Helps integrate µETA in optimization loops
- Successful integration to the LS-Opt, Optimus and ModeFrontier codes
- All necessary settings within a single interface, so it is easy for inexperienced users to quickly set-up the process
- Design responses and histories can be output in a standard format file

Collision-Penetration Check



- Calculation and visualization of penetrating areas between different models or within the same model
- Penetration on element intersections or on propertythickness level
- Automatic creation of separate penetrating element groups for each state

Benefits:

User toolbars offer:

- Process automation
- Guidance in performing tasks in a fail-safe, step by step manner
- Customization ability to suit any user or process requirement

The default toolbars, available with µETA, have been developed with the close collaboration and supervision of major OEMs, so their regulation conformance is guaranteed and their advantages in boosting productivity proven through real-life situations.

For more information contact: BETA CAE Systems S.A.


Email: ansa@beta-cae.gr

Cost Effective Solutions - If you wish Lancemore to create a particular model, please contact info@lancemore.jp.

English: http://www.lancemore.jp/index_en.html
Japanese: http://www.lancemore.jp/index_en.html

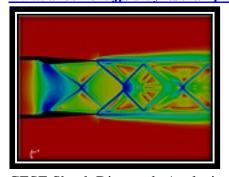
Among the LS-DYNA Analysis Models Added in February:

No.319 www.lancemore.jp/ls-dyna/example 319.html



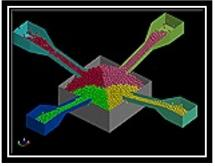
3D Forging Analysis using R-Adaptive Remesh with Local Refine

No.318 www.lancemore.jp/ls-dyna/example_318.html




CESE Shock Diamonds Analysis

No.317 www.lancemore.jp/ls-dyna/example_317.html



DES Injection Analysis

No.316 www.lancemore.jp/ls-dyna/example_316.html



ICFD Heat Exchanger Analysis

Asst. Prof. Dr. Paul W. Bland







The Thai-German Graduate School of Engineering (TGGS) was established in Bangkok in 2001, as a partnership between RWTH-Aachen University (Germany) and King Mongkut's University of Technology North Bangkok (Thailand).



The Structural Dynamics Lab (SDL) within the Mechanical Engineering Simulation & Design (MES&D) Group at TGGS is offering the opportunity for research laboratory based visits with Dr Paul Bland, for 3-12 months, although stays of 6 months or more are recommended to get the most out of the intercultural experience.

The core project content would revolve around the use of LS-DYNA, and be integrated into an ongoing larger project with several people, with your scope detail to be finally fixed just prior to any final commitment, being well defined and documented as one of the necessary conditions of approval.



We are designing and building a "Light Gas Gun" to fire projectiles at solid targets, equipped with an array of sensors including laser displacement, accelerometers, force, acoustic emission, and projectile motion detection. The core project content for visiting personnel, might include adaptive meshing, damage modeling, development of postprocessing tools such as time-frequency domain "waterfall plot" of selected data types, simulation of the whole impact event, comparison measurement results – all in the context of the SDL group latest research into impact mechanics, which has the overarching goal of linking between the micro and macro scales.

The project could be packaged in the form of "for credit" internship, thesis or other formal frameworks, pending approval of your home University, principally by contact with a formal supervisor.



We follow international standards for engineering education, project management and supervision, in a multi-cultural environment, and our location provides an enriching intercultural experience.

Support would be given, in terms of finding suitable accommodation, visa and other administrative processes, as well as orientation and day to day living, cultural "do's and dont's" and friendly contact for local knowledge primarily facilitated by contact with other international students, the University

International Affairs Office, TGGS admin staff, SDL RA's and Paul.

Applicants must have strong proven experience with LS-DYNA, would ideally be from a Mechanical Engineering Masters or PhD level, be of good academic standing and have excellent English language skills. Exceptional UG final year or recent graduates may be considered, especially if they have strong direct technical experience.



Interested persons should contact Dr Paul Bland (bland.p.mesd@tggs-bangkok.org), sending a CV with key initial information such as your possible timeline, indicating your fit to the outline project.



(RHDV), causes a highly infectious and often fatal illness in domestic and wild rabbits

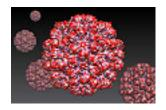
This is important to me, Marsha Victory, since I love my pet rabbits

left: Sir Barcode

right: Lady Heidi Spot



U.S./China team determines structure of virus with Blue Waters



The atomic model of rabbit hemorrhagic disease virus capsid, courtesy Yanxin Liu and Klaus Schulten, Beckman Institute, University of Illinois at Urbana-Champaign; Fei Sun, Institute of Biophysics, Chinese Academy of Sciences.

Simulations carried out using the Blue Waters petascale supercomputer have determined the structure of the rabbit hemorrhagic disease virus (RHDV), which causes a highly infectious and often fatal illness in domestic and wild rabbits.

This research, carried out collaboratively by researchers at the University of Illinois, the University of California-San Diego and several Chinese research institutions, has been published in PLOS Pathogens.

RHDV belong to the Lagovirus genus, and the detailed structure of any lagovirus has yet to be determined. The study published in PLOS Pathogens used a cryo-electron microscopic

reconstruction of wild-type RHDV and the crystal structures of two domains of its capsid, the protein structure that encases the virus' genetic material. These data were used to build a complete atomic model of the RHDV capsid. According to the researchers, this "provides a reliable, pseudo-atomic model of a Lagovirus and suggests a new candidate for an efficient vaccine that can be used to protect rabbits from RHDV infection."

University of Illinois biophysicist Klaus Schulten, a co-author of the published study, says the computational power of Blue Waters and the NAMD molecular dynamics code developed at the University of Illinois were vital to achieving this result.

"The structure of the capsid of RHDV could only be achieved through a 9,891,665-atom NAMD simulation. The computational strategy adopted would have been inconceivable before the advent of Blue Waters due to the needed large simulation size," he said. "This study demonstrates clearly that Blue Waters is a research instrument for mainstream life science!"

Schulten received a Petascale Computing Resource Allocation from the National Science Foundation that enabled his research team to prepare NAMD for extreme-scale supercomputers and to tap into the computing and data power of Blue Waters. His group is currently using Blue Waters to conduct a 24 million-atom simulation of a photosynthetic membrane that harvests sunlight and a 65 million-atom simulation of another capsid, this time the protein capsule that encases HIV.

For more information about how Blue Waters is used for a wide range of science and engineering research by investigators across the country, visit

http://www.ncsa.illinois.edu/BlueWaters/.

www.dfe-tech.com



Introducing LS-DYNA® 16-core Node Locked SMP version for PC/Windows workstation in Thailand, Singapore, Malaysia



Noi Sims, LSTC

DYNA FORMING ENGINEERING & TECHNOLOGY SDN. BHD. (DFETECH)

LSTC's Direct Distributor

LS-DYNA® 16-core Node Locked SMP

version for PC/Windows workstation

- 40% price discount from network server version (does not include MPP)
- For single user workstation
- LS-Prepost®(pre-post processing)
- LS-OPT®(parametric optimization)
- LS-TaSC® (shape and topology optimization)
- LSTC dummies and barriers
- New CFD and Electro-magnetism features (version R7 and above)

Additionally introduction of:

- LS-DYNA's newest metal forming features
- Warm forming and hot stamping,
- · University collaboration opportunities.

The LS-DYNA solver works seamlessly with many pre-post processing software. DFETECH will provide LS-DYNA, as the solver, for PrePost Processors distributed through other companies.

LS-DYNA is provided at a published price list, to ensure you are delivered LSTC's full version capabilities and applications and not a subset of the solver. The price list is directly from LSTC, the developer of LS-DYNA.

Email: sales@dfe-tech.com
URL: www.dfe-tech.com

THUMSTM (Total Human Model for Safety) for safety research

The Total Human Model for Safety, or THUMS™, is a joint development of Toyota Motor Corporation and Toyota Central R&D Labs. Unlike dummy models, which are simplified representation of humans, THUMS represents actual humans in detail, including the outer shape, but also bones, muscles, ligaments, tendons, and internal organs. Therefore, THUMS can be used in automotive crash simulations to identify safety problems and find their solutions.

Model Details

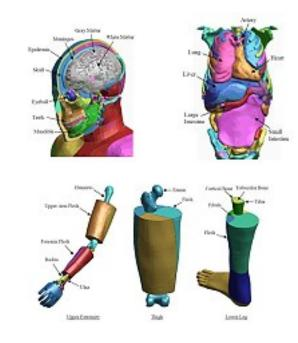
The latest Version of the THUMS model is Version 4.

Three different sizes of the model are available:

- •Adult female 5th percentile
- •Adult male 50th percentile
- •Adult male 95th percentile

Each of the different sized models is available as sitting model to represent vehicle occupants and as standing model to represent pedestrians.

The internal organs were modeled based on high resolution CT-scans.



THUMS® is registered trademark of Toyota Motor Corporation

DYNA FORMING ENGINEERING & TECHNOLOGY SDN. BHD. (DFETECH)

101 Jalan Pendamar 27/90

Taman Alam Megah, Syeksyen 27

40400 Shah Alam,


Selangor Darul Ehsan, Malaysia

Tel: +603 5198 0121, +6016-600-9966 (Ryu)

Fax: +603 5198

Email: sales@dfe-tech.com
URL: www.dfe-tech.com

For Complete Information Visit www.gompute.com/gompute-on-demand



Security: Gompute on Demand is provided in the form of a private Linux cluster with a private internal network and file system.

The service is capable of complying with the customer's security policies in terms of user identification, data security and system access by using various techniques, e.g. dual factor identification, data encryption, VPN based communication etc.

Gompute owns and operates its own infrastructure and datacenter making it capable of delivering secure solutions to European and American organizations, including government institutions.

Purchasing computing power: Gompute on Demand offers subscription to a private cluster with an HPC environment compatible with the chosen security policy. Users and departments can be organized as needed and seamlessly combined with the application environment tailored to the customer's needs.

Computing resources are added to this private cluster as reserved nodes and/or extra storage. Last minute and advanced reservations are also possible.

Gompute on Demand delivers HPC as a service.

Gompute On Demand provides customers with a turnkey environment backed by specialized support to solve computationally intensive workloads.

Virtual organizations: Gompute supports creation of departmental user groups who share the same resources. Customers may partition their contracted resources in departments to enable separate resource access and accounting of the HPC system or license usage.

Users have the possibility to share their data through private model repositories and collaborate using Gompute's Remote Desktop technology.

Remote Visualization & Collaboration:

Gompute on Demand is powered by Gompute's cutting edge technology for remote visualization, letting users access their applications with its original GUI.

Gompute on Demand's remote visualization improves productivity by providing effective collaboration between geograpically distributed teams in different continents.

Team members or third party support personnel can share desktops helping in quick decision making and cutting costs. http://www.dynasupport.com/

At this site you will find answers to basic and advanced questions that might occur while using LS-DYNA. Furthermore it will provide information about new releases and ongoing developments. The content will be regularly updated with answers to frequent questions related to LS-DYNA.

Among the recent updates - please visit the site for the pdf files.

February

- Total energy
- History Variables for Certain Material Models

January

- Upgrade a Network License (Linux/Unix/Solaris)
- LS-DYNA V971 R6.1.1 (R6.78769) released

BETA CAE Systems S.A.

www.beta-cae.gr

BETA CAE Systems S.A.– ANSA

Is an advanced multidisciplinary CAE pre-processing tool that provides all the necessary functionality for full-model build up, from CAD data to ready-to-run solver input file, in a single integrated environment. ANSA is a full product modeler for LS-DYNA, with integrated Data Management and Process Automation. ANSA can also be directly coupled with LS-OPT of LSTC to provide an integrated solution in the field of optimization.

BETA CAE Systems S.A.– µETA

Is a multi-purpose post-processor meeting diverging needs from various CAE disciplines. It owes its success to its impressive performance, innovative features and capabilities of interaction between animations, plots, videos, reports and other objects. It offers extensive support and handling of LS-DYNA 2D and 3D results, including those compressed with SCAI's FEMZIP software

CRAY

http://www.cray.com/Products/Products.aspx

The Cray XK6

The Cray XK6 supercomputer combines Cray's proven Gemini interconnect, AMD's leading multi-core **NVIDIA's** scalar processors and powerful many-core GPU processors to create a true, productive, hybrid supercomputer

Cray XE6[™] and Cray XE6m[™] Supercomputers

The Cray XE6 scalable supercomputer is engineered to meet the demanding needs of capability-class HPC applications. The Cray XE6m is optimized to support scalable workloads in the midrange market.

Cray XMT[™] System YarcData uRiKA[™] Graph Appliance

The YarcData uRiKA graph appliance is a purpose built solution for Big Data

www.cray.com

relationship analytics. uRiKA enables enterprises to discover unknown and hidden relationships in Big Data, perform real-time analytics on Big Data graph problems, and realize rapid time to value on Big Data solutions.

The uRiKA graph appliance complements an existing data warehouse or Hadoop cluster.

Cray Sonexion 1300TM Storage System

The Cray Sonexion 1300 system is an integrated, high performance storage system that features next-generation modular technology to maximize the performance and capacity scaling capabilities of the Lustre file system.

Cray also offers custom and third-party storage and data management solutions

DatapointLabs

Testing over 1000 materials per year for a wide range of physical properties, DatapointLabs is a center of excellence providing global support to industries engaged in new product development and R&D.

The compary meets the material property needs of CAE/FEA analysts, with a specialized product line, TestPaks®, which allow CAE analysts to easily order material testing for the calibration of over 100 different material models.

DatapointLabs maintains a world-class testing facility with expertise in physical properties of plastics, rubber, food, ceramics, and metals.

www.datapointlabs.com

Core competencies include mechanical, thermal and flow properties of materials with a focus on precision properties for use in product development and R&D.

Engineering Design Data including material model calibrations for CAE Research Support Services, your personal expert testing laboratory Lab Facilities gives you a glimpse of our extensive test facilities Test Catalog gets you instant quotes for over 200 physical properties.

ETA – Engineering Technology Associates

etainfo@eta.com

Inventium SuiteTM

Inventium SuiteTM is an enterprise-level CAE software solution, enabling concept to product. Inventium's first set of tools will be released soon, in the form of an advanced Pre & Post processor, called PreSys.

Inventium's unified and streamlined product architecture will provide users access to all of the suite's software tools. By design, its products will offer a high performance modeling and post-processing system, while providing a robust path for the integration of new tools and third party applications.

PreSys

Inventium's core FE modeling toolset. It is the successor to ETA's VPG/PrePost and FEMB products. PreSys offers an easy to use interface,

www.eta.com

with drop-down menus and toolbars, increased graphics speed and detailed graphics capabilities. These types of capabilities are combined with powerful, robust and accurate modeling functions.

VPG

Advanced systems analysis package. VPG delivers a unique set of tools which allow engineers to create and visualize, through its modules-structure, safety, drop test, and blast analyses.

DYNAFORM

Complete Die System Simulation Solution. The most accurate die analysis solution available today. Its formability simulation creates a "virtual tryout", predicting forming problems such as cracking, wrinkling, thinning and spring-back before any physical tooling is produced

ESI Group

Visual-Environment: Visual-Environment is an integrated suite of solutions which operate either concurrently or standalone within a common environment. It aims at delivering an open collaborative engineering framework. As such, it is constantly evolving to address various disciplines and available solvers.

Visual-Crash is a dedicated environment for crash simulation: It helps engineers get their job done in the smoothest and fastest possible way by offering an intuitive windows-based graphical interface with customizable toolbars and complete session support.

For LS-DYNA users, Visual-Crash DYNA allows to focus and rely on high quality digital models, from start to finish as it addresses the coupling with competitive finite element or rigid body based software. This very open and versatile environment simplifies the work of CAE engineers across the enterprise by facilitating collaboration and data sharing.

Further tools are integrated in Visual-Environment enhancing CAE engineers work tasks most efficiently.

www.esi-group.com

Visual-Mesh generates 1D, 2D and 3D elements for any kind of simulation.

Visual-Mesh provides automatic and guided surfaces clean up, application specific mesh generation and intuitive post mesh editing features...

Visual-Viewer is a complete, productive and innovative post-processing environment for CAE applications.

Visual-Viewer delivers a dedicated plotting and animation control solution. It offers a multi page, multi plot environment, allowing to group data into pages and plots. It is designed with a Windows GUI based on an intuitive and sleek user interface.

Visual-Process Executive is an advanced CAE environment for process customization and automation.

VisualDSS is an End-to-End Decision Support System for CAE. Manufacturers widely resort to Simulation-Based Design to gain a competitive edge in product development.

GNS - Gesellschaft für Numerische Simulation mbH

www.gns-mbh.com

Animator4

A general finite element post-processor and holds a leading position in its field. Animator4 is used worldwide by almost all automotive companies, a great number of aerospace companies, and within the chemical industry.

Generator2.

A specialized pre-processor for crashworthiness applications and has become very successful in the field of passenger safety and pedestrian protection. It is mainly used as a positioning tool for finite element component models by a great number of automobile companies throughout the world.

Indeed

An easy-to-use, highly accurate virtual manufacturing software that specializes in the simulation of sheet metal forming processes. Indeed is part of the GNS software suite and works concurrently with all other GNS software products.

OpenForm

A pre- and post-processor independently of a particular finite element forming simulation package. The software is extremely easy to handle and can be used as was designed to enable those who are not finite element experts to carry out multi-stage forming simulations with even complex multi purpose finite element codes.

Gompute on demand®/ Gridcore AB Sweden www.gompute.com www.gridcore.se

Gompute is owned, developed and operated by Gridcore AB in Sweden. Founded in 2002, Gridcore is active in three areas: Systems Integration, Research & Development and HPC as a service.

Gridcore has wide experience of different industries and applications, developed a stable product portfolio to simplify an engineer/scientist's use of computers, and has established a large network of partners and collaborations, where we together solve the most demanding computing tasks for our customers. Gridcore has offices in Gothenburg

(Sweden), Stuttgart (Germany), Durham NC (USA) and sales operations in The Netherlands and Norway.

The Gridcore developed E-Gompute software for internal HPC resources gives end users (the engineers) an easy-to-use and complete environment when using HPC resources in their daily work, and enables collaboration, advanced application integrations, remote pre/post, accounting/billing of multiple teams, license tracking, and more, accelerating our customers usage of virtual prototyping

JSOL Corporation

HYCRASH

Easy-to-use one step solver, Coupled Stamping-Crash Analysis. HYCRASH only requires the panels' geometry to calculate manufacturing process effect, geometry of die are not necessary. Additionally, as this is target to usage of crash/strength analysis, even forming analysis data is not needed. If only crash/strength analysis data exists and panel ids is defined. HYCRASH extract panels to calculate it's strain, thickness, and map them to the original data.

JSTAMP/NV

As an integrated press forming simulation system for virtual tool shop

www.jsol.co.jp/english/cae/

the JSTAMP/NV meets the various industrial needs from the areas of automobile, electronics, iron and steel, etc. The JSTAMP/NV gives satisfaction to engineers, reliability to products, and robustness to tool shop via the advanced technology of the JSOL Corporation.

JMAG

JMAG uses the latest techniques to accurately model complex geometries, material properties, and thermal and structural phenomena associated with electromagnetic fields. With its excellent analysis capabilities, JMAG assists your manufacturing process

Livermore Software Technology Corp.

www.lstc.com

LS-DYNA

A general-purpose finite element program capable of simulating complex real world problems. It is used by the automobile, aerospace, construction, military, manufacturing, and bioengineering industries. LS-DYNA is optimized for shared and distributed memory Unix, Linux, and Windows based, platforms, and it is fully QA'd by LSTC. The code's origins lie in highly nonlinear, transient dynamic finite element analysis using explicit time integration.

LS-PrePost

An advanced pre and post-processor that is delivered free with LS-DYNA. The user interface is designed to be both efficient and intuitive. LS-PrePost runs on Windows, Linux, and Macs utilizing OpenGL graphics to achieve fast rendering and XY plotting.

LS-OPT

LS-OPT is a standalone Design Optimization and Probabilistic Analysis package with an interface to LS-DYNA.

The graphical preprocessor LS-OPTui facilitates definition of the design input and the

creation of a command file while the postprocessor provides output such as approximation accuracy, optimization convergence, tradeoff curves, anthill plots and the relative importance of design variables.

LS-TaSC

A Topology and Shape Computation tool. Developed for engineering analysts who need to optimize structures, LS-TaSC works with both the implicit and explicit solvers of LS-DYNA. LS-TaSC handles topology optimization of large non-linear problems, involving dynamic loads and contact conditions.

LSTC Dummy Models

Anthropomorphic Test Devices (ATDs), as known as "crash test dummies", are life-size mannequins equipped with sensors that measure forces, moments, displacements, and accelerations.

LSTC Barrier Models

LSTC offers several Offset Deformable Barrier (ODB) and Movable Deformable Barrier (MDB) model.

Oasys, Ltd

Oasys LS-DYNA® Environment

The Oasys Suite of software, exclusively written for LS-DYNA®, is at the leading edge of the market and is used worldwide by many of the largest LS-DYNA® customers.

Oasys PRIMER is a model preparation tool that is fully compatible with the latest version of LS-DYNA®, eliminating the risk of data loss or corruption when a file is manipulated, no matter what operations are performed on it:

Key benefits:

- Maintains data integrity
- Finds and fixes model errors (currently over 5000 checks)
- Specialist tools for dummy positioning, seatbelt fitting, mechanisms, interior head impact etc.
- Connection manager for spotwelds, bolts, adhesive etc.
- Intelligent editing, deletion and merging of data
- Customisable with macros and JavaScript.

www.oasys-software.com/dyna

Oasys D3PLOT is a powerful 3D visualization package for post-processing LS-DYNA® analyses

Key benefits:

- Fast, high quality graphics
- Easy, in-depth access to all LS-DYNA® results.
- · User defined data components
- Customisable with JavaScript.

Oasys T/HIS is an X-Y graph plotting package for LS-DYNA®

Kev benefits:

- 1. Automatically reads all LS-DYNA® results.
- 2. Wide range of functions and injury criteria.
- 3. Easy handling of data from multiple models
- 4. Scriptable for automatic post-processing **Oasys REPORTER** is an automatic report

generation tool, for use with LS-DYNA®. which allows fast automatic report creation for analyses.

Shanghai Hengstar

www.hengstar.com

Center of Excellence

Hengstar Technology is the first LS-DYNA training center of excellence in China. As part of its expanding commitment to helping CAE Engineers, Hengstar Technology will continue to organize high level training courses and seminars in 2012.

The lectures/training are taught by senior engineers and experts mainly from LSTC, Carhs, OEMs, and other consulting groups.

On Site Training

Hengstar also provides customer customized training programs on-site at the company facility.

Training is tailored for company needs using LS-DYNA or the additional software products by LSTC.

Distribution & Support

Hengstar Distributes and supports LS-DYNA, LS-OPT, LS-PrePost, LS-TaSC. Hongsheng Lu, previously was directly employed by LSTC before opening his distributorship in China for LSTC software.

Hongsheng travels to LSTC often to keep current on the latest software features and support to continue to grow Hengstar as a CAE consulting group.

Distribution & Consulting North America Distribution & Consulting

Canada Metal Forming Analysis Corp MFAC galb@mfac.com

www.mfac.com

LS-DYNA LS-OPT LS-PrePost LS-TaSC

LSTC Dummy Models LSTC Barrier Models eta/VPG

eta/DYNAFORM INVENTIUM/PreSys

United CAE Associates Inc. info@caeai.com

States www.caeai.com

ANSYS Products CivilFem Consulting ANSYS

Consulting LS-DYNA

United DYNAMAX <u>sales@dynamax-inc.com</u>

States <u>www.dynamax-inc.com</u>

LS-DYNA LS-OPT LS-PrePost LS-TaSC

LSTC Dummy Models

LSTC Barrier Models

United ESI-Group N.A States

www.esi-group.com

QuikCAST SYSWELD PAM-RTM PAM-CEM

VA One CFD-ACE+ ProCAST Visual-

Process

VisualDSS Weld Planner Visual-Environment IC.IDO

 $\begin{tabular}{lll} \textbf{United} & \textbf{Engineering Technology Associates} - \textbf{ETA} & \underline{\textbf{etainfo@eta.com}} \\ \end{tabular}$

States <u>www.eta.com</u>

INVENTIUM/PreSy NISA VPG LS-DYNA

LS-OPT DYNAform

United Gompute <u>info@gompute.com</u>

States www.gompute.com

LS-DYNA Cloud Service Additional software

Additional Services

Distribution & Consulting North America Distribution & Consulting

United Livermore Software Technology Corp sales@lstc.com

States LSTC www.lstc.com

LS-DYNA LS-OPT LS-PrePost LS-TaSC

LSTC Dummy Models LSTC Barrier Models TOYOTA THUMS

United Predictive Engineering george.laird@predictiveengineering.com

States <u>www.predictiveengineering.com</u>

FEMAP NX Nastran LS-DYNA LS-OPT

LS-PrePost LS-TaSC LSTC Dummy Models

LSTC Barrier Models

Distribution & Consulting		Europe	Distribution	& Consulting
France	DynAS+		v.lapoujade@dynasplus	<u>.com</u>
	www.dynasplus.com	<u>n</u>		
	LS-DYNA	LS-OPT	LS-PrePost	LS-TaSC
	DYNAFORM	VPG	MEDINA	
	LSTC Dummy Mod	lels	LSTC Barrier Models	
France	ALYOTECH		nima.edjtemai@alyotecl	<u>1.fr</u>
	www.alyotech.fr			
	ANSYS	LS-DYNA	MOLDEX3D	FEMZIP
	Primer	PreSys	DYNAFORM	SKYGEN
	MERCUDA	MOCEM		
Germany	CADFEM GmbH		lsdyna@cadfem.de	
	www.cadfem.de			
	ANSYS	LS-DYNA	optiSLang	DIGIMAT
	ESAComp	AnyBody	VPS	
	FTI FormingSuite			

Distribution	& Consulting	Europe	Distribution	& Consulting
Germany	DYNAmore Gmbl	H	uli.franz@dynamore.de	
	www.dynamore.de			
	PRIMER	LS-DYNA	FTSS	VisualDoc
	LS-OPT	LS-PrePost	LS-TaSC	DYNAFORM
	Primer	FEMZIP	GENESIS	
	TOYOTA THUMS		LSTC Dummy & Barrie	r Models
Germany	GNS		mbox@gns-mbh.com	
	www.gns-mbh.com	<u>.</u>		
	Animator	Generator	Indeed	OpenForm
The Netherlands			j.mathijssen@infinite.nl	
	www.infinite.nl			
	ANSYS Products	CivilFem	CFX	Fluent
	LS-DYNA	LS-PrePost	LS-OPT	LS-TaSC

Distribution & Consulting		Europe	Distribution	& Consulting
Italy	EnginSoft SpA		info@enginsoft.it	
	www.enginsoft.it			
	ANSYS	MAGMA	Flowmaster	FORGE
	CADfix	LS-DYNA	Dynaform	Sculptor
	ESAComp	AnyBody	FTI Software	
	AdvantEdge	Straus7	LMS Virtual.Lab	ModeFRONTIER
_				
Russia	STRELA		info@dynarussia.com	
	LS-DYNA	LS-TaSC	LS-OPT	LS-PrePost
	LSTC Dummy Moo	lels	LSTC Barrier Models	
Sweden			marcus.redhe@dynamore.se	
Sweden	DYNAmore Nordic		marcus.redile@dynamor	<u>e.se</u>
	www.dynamore.se			
	ANSA	μΕΤΑ	LS-DYNA	LS-OPT
	LS-PrePost	LS-TaSC	FastFORM	DYNAform
	FormingSuite		LSTC Dummy Models	
			LSTC Barrier Models	
Sweden	GRIDCORE		info@gridcore.com	
	www.gridcore.se			
	LS-DYNA Cloud S	ervice	Additional software	

Distribution & Consulting Europe		Distribution & Consulting		
Switzerland	DYNAmoreSwis	s GmbH	info@dynamore.ch	
	www.dynamore.ch			
	LS-DYNA		LS-OPT	LS-PrePost
	LS-TaSC		LSTC Dummy Models	
			LSTC Barrier Models	
UK	Ove Arup & Partners		dyna.sales@arup.com	
	www.oasys-software.com/dyna			
	LS-DYNA		LS-OPT	LS-PrePost
	LS-TaSC	PRIMER	D3PLOT	T/HIS
	REPORTER	SHELL	FEMZIP	HYCRASH
	DIGIMAT	Simpleware	LSTC Dummy Models	
			LSTC Barrier Models	

Asia Pacific

Distribution & Consulting

Australia	LEAP			
11000100	www.leapaust.com.au			
	ANSYS Mechanical	ANSYS CFD	ANSYS EKM	Recurdyn
	ANSYS DesignXplorer	ANSYS HPC	FlowMaster	Ensigh
	LS DYNA	DYNAform	Moldex 3D	FE-Safe
China	ETA – China		lma@eta.com.cn	
	www.eta.com/cn			
	Inventium	VPG	DYNAFORM	NISA
	LS-DYNA	LS-OPT	LSTC Dummy Models	LS-PrePost
			LSTC Barrier Models	LS-TaSC
China	Oasys Ltd. China www.oasys-software.com/dyna		Stephen.zhao@arup.com	
	PRIMER D3PLOT	HYCRASH	T/HIS REPORTER	SHELL
	LS-DYNA	LS-OPT	LSTC Dummy Models	LS-PrePost
	DIGIMAT	FEMZIP	LSTC Barrier Models	LS-TaSC
China	Shanghai Hengstar Technology		info@hengstar.com	
	www.hengstar.com			
	LS-DYNA	LS-TaSC	LSTC Barrier Models	
	LS-DYNA Courses	LS-OPT	LSTC Dummy Models	LS-PrePost

Distribu	tion & Consulting	Asia Pa	cific Distribut	ion & Consulting
India	Oasys Ltd. India		lavendra.singh@arup.com	<u>1</u>
	www.oasys-software.co	m/dyna		
	PRIMER D3PLOT	T/HIS		
		LS-OPT	LSTC Dummy Models	LS-PrePost
		LS-DYNA	LSTC Barrier Models	LS-TaSC
India	EASI Engineering		rvenkate@easi.com	
muia			Ivenitate @ cast.com	
	www.easi.com			
	ANSA			
	LS-DYNA	LS-OPT	LSTC Dummy Models	LS-PrePost
			LSTC Barrier Models	LS-TaSC
India	CADFEM Eng. Svce		info@cadfem.in	
111111	www.cadfem.in		mio e vadremim	
	ANSYS VPS	optiSLang	ESAComp	DIGIMAT
	LS-DYNA	LS-OPT	LSTC Dummy Models	LS-PrePost
	FTI FormingSuite	AnyBody	LSTC Barrier Models	LS-TaSC
India	Kaizenat Technologies	Pvt. Ltd	support@kaizenat.com	
	http://kaizenat.com/			
	LS-DYNA	LS-OPT	LSTC Dummy Models	LS-PrePost
	Dedicated to LSTC Soft	tware	LSTC Barrier Models	LS-TaSC

Asia Pacific **Distribution & Consulting Distribution & Consulting** Japan **ITOCHU** LS-dyna@ctc-g.co.jp www.engineering-eye.com LS-DYNA LS-OPT LS-PrePost LS-TaSC LSTC Dummy Models **LSTC Barrier Models CmWAVE** Japan **JSOL** www.jsol.co.jp/english/cae **JSTAMP JMAG HYCRASH** LS-DYNA LS-OPT LS-PrePost LS-TaSC LSTC Dummy Models **LSTC Barrier Models** TOYOTA THUMS **FUJITSU** Japan http://jp.fujitsu.com/solutions/hpc/app/lsdyna LS-DYNA LS-OPT LS-PrePost LS-TaSC LSTC Dummy Models **LSTC Barrier Models CLOUD Services**

Distribut	ion & Consulting	Asia Pacific	Distribution	& Consulting
Korea	ТНЕМЕ	wschung@kornet.com		
	www.lsdyna.co.kr			
	LS-DYNA	LS-OPT	LS-PrePost	LS-TaSC
	LSTC Dummy Models	LSTC Barrier Models	eta/VPG	Planets
	eta/DYNAFORM	FormingSuite	Simblow	TrueGRID
	JSTAMP/NV	Scan IP	Scan FE	Scan CAD
	FEMZIP			
Korea	KOSTECH	young@kostech.co.	<u>kr</u>	
	www.kostech.co.kr			
	LS-DYNA	LS-OPT	LS-PrePost	LS-TaSC
	LSTC Dummy Models	LSTC Barrier Models	eta/VPG	FCM
	eta/DYNAFORM	DIGIMAT	Simuform	Simpack
	AxStream	TrueGrid	FEMZIP	

Distribut	ion & Consulting	Asia Pacific	Distribution	& Consulting
Taiwan	Flotrend	gary@flotrend.tw		
	www.flotrend.com.tw LS-DYNA	LS-OPT	LS-PrePost	LS-TaSC
	LSTC Dummy Models	LSTC Barrier Models	eta/VPG	FCM
Taiwan	APIC			
	www.apic.com.tw			
	LS-DYNA	LS-OPT	LS-PrePost	LS-TaSC
	LSTC Dummy Models	LSTC Barrier Models	eta/VPG	FCM

Cloud Service	LS-DYNA	Cloud Services
Germany	Gridcore www.gridcore.se	
Sweden	Gridcore www.gridcore.se	
United States	Gompute www.gompute.com	

The Complete Courses Offered Can Be Found At: www.cadfem.de

Please check the site for accuracy and changes. Among the many course offered: 2013 Listings:

Classroom-Seminar: Geometry modelling with ANSYS DesignModeler and basics of meshing

02/12 - Grafing (DE) 02/26 - Wien (AT)

Classroom-Seminar: Geometry modelling with ANSYS SpaceClaim Direct Modeler and basics of meshing

02/21 - Berlin (DE) 02/26 - Wien (AT)

Classroom-Seminar: Introduction to explicit structural mechanics with LS-DYNA

02/20 - Chemnitz (DE)

Classroom-Seminar: Advanced explicit structural mechanics with LS-DYNA

03/20 - Chemnitz (DE)

Classroom-Seminar: Simulation of composites with ANSYS Composites PrepPost and LS-DYNA

04/25 - Grafing (DE)

Classroom-Seminar: Optimization and reverse engineering with optiSLang inside ANSYS Workbench

01/22 - Grafing (DE) 03/11 - Aadorf (CH)

Additional Courses are offered – please check the website for upcoming dates for: FTI Forming Suite - DIGIMAT DIFFPACK and others.

Individual Training: Take advantage of the expertise of our specialists and get to know how simulation processes in your company can be arranged in an optimal way.

The Complete Courses Offered Can Be Found At: www.dynamore.de/en

Intro LS-DYNA

02/04 03/18 Spotwelds Seminar

04/24 05/06 02/18 04/23

Intro to LS-PrePost Contact Definitions Seminar

02/07 03/31 03/22

Infoday DYNAstart Intro Safety Seminar

02/21 03/15 04/29

04/23 05/13

The Complete Courses Offered Can Be Found At: www.lstc.com

February 25-27, 2013	ALE/EULERIAN & Fluid/Structure Interaction in LS-DYNA	CA
February 28-March 1, 2013	Smoothed Particle Hydrodynamics (SPH) in LS-DYNA	CA
March 14-15, 2013	Blast & Penetration	MI
March 18, 2013	Introduction to LS-PrePost (no charge)	MI
March 19-22, 2013	Introduction to LS-DYNA	MI
March 19-20, 2013	Advanced Options in LS-DYNA	CA
March 21-22, 2013	Contact in LS-DYNA	CA

March 1st – Internet: LS-DYNA The Implicit Solver

April 12th MI Modeling Warm Forming and Hot Stamping

May 3rd Presented by Al Tabiei – Getting Started with LS-DYNA Blast & Penetration

The Complete Courses Offered Can Be Found At: www.dynamore.se

March 12th LS-DYNA material modeling

ANSA & mETA-Post, introductory

May 14

March 19 Contacts in LS-DYNA

LS-DYNA Implicit Analysis

May 21
April 16
LS-PrePost3, Introduction

LS-DYNA simulation of sheet metal forming

processes May 22

LS-DYNA Introductory

April 23

The complete Training Courses offered can be found at www.dynasplus.com

Please check the site for accuracy and changes.

DynAS+ regular training class in 2013

LS-DYNA Introduction Explicit Solver

09-11/09

LS-DYNA Introduction Implicit Solver

23/09

LS-DYNA Unified Introduction Implicit &

Explicit Solver

14-17/01, 17-20/06 & 09-12/12

LS-OPT & LS-TaSC Introduction

06-07/02 & 16-17/10

Switch to LS-DYNA

8-9/04 & 12-13/11

Switch from Ls-PrePost 2.X to 3.X/4.X

10/04 & 25/09 & 14/11

LS-DYNA Advanced Implicit Solver

24/09

LS-DYNA ALE / FSI

04-05/02 & 14-15/10

LS-DYNA SPH

13-14/05 & 7-8/10

LS-PrePost 3.X/4.X – Advanced meshing

capabilities

11/04 & 26/09 & 15/11

LS-DYNA User Options

15-16/05

LS-DYNA - Plasticity, Damage & Failure -

By Paul DU BOIS

26-27/11

LS-DYNA – Polymeric materials – By Paul

DU BOIS

28-29/11

LS-DYNA – Geo-material modeling

27-28/05

LS-DYNA – Geo-material calibration

29/05

LS-DYNA Introduction -Forming

18-21/03

http://www.dfe-tech.com/training.html

DFETECH offers various training courses in the field of sheet metal stamping and vehicle engineering.

Some of the courses are listed below:

- Introduction to LS-DYNA
- Fundamental of eta/DYNAFORM
- Fundamental of eta/VPG
- Basic of Impact Analysis
- · Vehicle Crashworthiness Analysis

- Modern Formability Integrated Draw
 Die Development and Simulation
- · Tailor-Welded Blank Application
- Advanced Circle Grid and Thinning Strain Analysis
- · Fundamental of Die Design
- Fundamental of Hydroforming
- · Formability Engineering Analysis

Engineering Technology Associates

The Complete Courses Offered Can Be Found At: www.eta.com etainfo@eta.com

Please check the site for dates

Among the many course offering are the following:

Introduction to DYNAFORM

Introduction to PreSys

Introduction to LS-DYNA

The Complete Courses Offered Can Be Found At: www.caeai.com

Please check the site for 2013 courses

Among the many course offering are the following:

ANSYS Training, CFD and FEA Consultants Serving CT, NJ, NY, MA, NH, VT

For course location visit www.alyotech.fr

Please check the website for current listing of courses.

May 2013

By: Dr. Nielen Stander, LSTC

10th World Congress on Structural and Multidisciplinary Optimization May 19-24, 2013, Orlando, Florida, USA

Session Announcement:

"Optimization in Nonlinear Dynamics"
Organized by:

Dr. Nielen Stander LSTC

held at 10th World Congress on Structural and Multidisciplinary Optimization

"I am organizing a session on "Optimization in Nonlinear Dynamics" at the next conference of the International Society for Structural and Multidisciplinary Optimization (WCSMO10). As a user of LS-DYNA, I would like to invite you to submit an abstract to this session. Inorder for me to provide early feedback, interested participants may submit their abstracts to nielen@lstc.com a week or two prior to the deadline." Nielen Stander

Contributions for this session may include:

- Crashworthiness Optimization
- Optimization in Fluid Dynamics
- Optimization in Reactive Flow
- Optimization in Electromagnetics
- Optimization in Fluid-Structure Interaction
- Optimization using LS-DYNA
- Parameter Identification of Nonlinear Materials
- Topology Optimization in Nonlinear Dynamics

The 500 words abstract submission deadline is January 15, 2013

Final abstracts must be submitted, directly through the conference website, by January 15, 2013.

General information about the conference can be found on the conference web site http://conferences.dce.ufl.edu/wcsmo-10.

Nielen Stander (nielen@lstc.com)

EVENTS 6th annual Update Meetings - LS-DYNA & Oasys software EVENTS

nhance is organizing 6th annual Update Meetings of LS-DYNA and Oasys software in India:

Pune – Tuesday, 23rd April 2013 – The Ista Hotel, 88 Nagar Road, Pune. Bangalore – Thursday, 25th April 2013 – The Taj Vivanta, Whitefield, Bangalore.

nhance Engineering Solutions Pvt Ltd and Oasys Ltd are pleased to announce the 6th Oasys LS-DYNA Update meetings in India for the year 2013. First meeting shall be held at Pune on Tuesday 23rd April 2013 at The Ista Hotel and second meeting shall be held at Bangalore on Thursday 25th April 2013 at The Taj Vivanta, Whitefield.

Each of these is a full day free of charge event covering both LS-DYNA and Oasys software and is a perfect opportunity to find out about current and future developments and how the software is being used in the engineering community.

The presentations will mainly cover latest features of LS-DYNA software, Oasys suite from LSTC, Oasys respectively. We are pleased to have guest Lectures from Tata Motors, Maruti Suzuki and other OEMs. Detailed agenda shall be published next month

Registration: Please send your registration to this event by email to india.support@arup.com with your name, company/affiliation, telephone number and your choice for event.

Venue: The event in Pune will be held at The Ista Hotel, which Situated in the heart of the city, 10 minutes drive from the airport and adjacent to the tranquil Aga Khan Palace.

The Ista Hotel 88/4, Pune-Nagar Road (Adj. Aga Khan Palace) Yerwada Pune - 411 006,India Tel: 91(20) 41418888

The event in Bangalore will be held at The Taj Vivanta, Whitefield which stands right at the main entrance to the International Tech Park, Bangalore.

The Taj vivanta - ITPB, Whitefield Bangalore 560 066,India Tel No.:91-80-6693-3333

If you plan to stay over before or after the event, we are pleased to confirm that we have negotiated a special rate for attendees of the Oasys LS-DYNA Update meeting. Please contact us for assistance.

Contact Details: If you have any queries regarding this event you can contact:

Mr. Asif Ali nhance Engineering Solutions(P)Ltd Plot No. 39, Ananth Info Park, HiTec City-Phase 2

Madhapur, Hyderabad-500081,India Tel: +91 (0) 40 44369797/8 Email: india.support@arup.com June 19 - 21, 2013 <u>www.usersmeeting.com/en.</u>

Invitation & Call For Papers

ANSYS Conference & 31st CADFEM Users' Meeting 2013

June 19th – 21st, 2013, Rosengarten Mannheim, Germany

The Users'convergence

"Convergence" is this year's motto for all the ANSYS Users' conferences taking place around the world. Traditionally, the conference with the largest content of information is the ANSYS Conference & CADFEM Users' Meeting held in German. Therefore, a very large number of ANSYS users meet, or "converge", at this event to exchange ideas, experience and news, and actively increase their know- ledge. The interdisciplinary specialist conference organized by CADFEM ANSYS Germany is an excellent and opportunity for those who are interested in but do not yet belong to the users' community, to become more acquainted with the practical use of numerical simulation.

Convergence of contents and requests

Software updates, user reports and compact seminars – it's the mix that makes it work. We are most happy to satisfy the requests of former participants and will reduce the number of product presentations, thus providing more opportunities for technical information and

training. Get first-hand tips and tricks on achieving precise simulation results even faster or on how to cope with new challenges using ANSYS, other tools and a first-class IT environment.

Call for Papers

Early bird discounts available until 22nd February 2013

Whether you apply as a lecturer or participant, by registering early, i.e. by and no later than February 22nd 2013, you will receive a 10% early bird discount on your registration fee, because early registrations are a great help for the event organizing team. Cancellations made up to one month before the conference starts will not be charged.

We cordially invite you and look forward to meeting you in Mannheim in June!

The CADFEM & ANSYS Germany Team

FEA Information Engineering Solutions

June 2013



9th European LS-DYNA Users' Conference

Location: Manchester Central Convention Complex, Manchester, UK

Welcome Reception and Social Event: Sunday 2nd June 2013

Conference:

Monday 3rd and Tuesday 4th June 2013

Gala Dinner:

Monday 3rd June 2013

Arup are pleased to announce that the 9th European LS-DYNA Users' Conference will be held at Manchester Central Convention Complex, UK on 3rd and 4th June 2013.

Manchester is situated in the centre of the UK with one of the world's best connected international airports and efficient road and rail links. The event will give those in academia and industry a chance to present their work to colleagues and additionally to catch up on the latest developments in the software. Attendees can also meet with exhibitors to find out more about hardware, software and services relating to LS-DYNA.

On the evening of Monday 3rd June the Gala Dinner will take place at the Museum of Science and Industry, just a short walk from the conference venue. The museum brings to life innovation and invention from science and industry through the ages even offering rides on 'Planet', a reproduction steam locomotive!

Important dates:

Registration Opens: end of September 2012
Abstract Deadline: end of December 2012
Papers Deadline: end of April 2013

If you would like to attend, present, exhibit or sponsor, please visit our conference website at: http://arup.cvent.com/euroconference.

We look forward to welcoming you to the event!

June 2013



The 5th ANSA & µETA International Conference

June 5th to June 7th 2013,

The MET Hotel, Thessaloniki, Greece.

There is no participation fee for this event. Speakers will receive free accommodation. The language of the event is English.

For Complete Information: http://www.beta-cae.gr/conference05_announcement.htm

The principal aims of this event are to bring the CAE Community together and to promote an international exchange of the latest concepts, knowledge and development requirements on our software products.

Technical papers will be presented outlining latest advances in CAE the strategy, methodology, techniques and applications related to our products. Participants will have the opportunity to be informed about the latest software trends, demonstrate their concepts and achievements and present new development requirements. The closer technical communication with the software developers' team of our products, within the framework of a technical forum, features this three-day conference.

Further discussions, sessions, meetings and events will allow the interaction between participants and organizers. Senior executives

of our company, the engineers from the development and services teams and our business agents from around the world will be glad to meet with customers and users, to discuss the applications, the existing functionality, latest enhancements and future development plans of our software products. We expect that this will be a unique opportunity for you to share your success and for us to share our vision.

Dates:

Abstracts submission: February 28th, 2013 Acceptance notification: March 22nd, 2013 Speakers' registration: April 17th, 2013

Final manuscripts submission: April 26th, 2013

Delegates Registration: April 26th, 2013

Presentations files submission: May 10th, 2013

Welcome reception: June 4th, 2013 Event: June 5th to June 7th 2013

Events

Oct. 16th-18th, 2013

Dalian, China

In recent years, China witnessed a rapid growth in the CAE technology. As leading finite element software in the industry, LS-DYNA has been well acknowledged and widely adopted in various industries such as Automotive, Aerospace and Aeronautics, Die Casting and Electrical & Electronics.

LSTC is a well-known software engineering company providing complete engineering software package including LS-DYNA, LS-PREPOST and LS_OPT. For better serving our customers in China, LSTC is hosting the first China LS-DYNA Users' Conference on Oct. 16 at Dalian, China. It is our chance to introduce new features in LS-DYNA and your chance to

to share your LS-DYNA experience. The conference provides an opportunity to interact with industry experts, end users and LSTC developers. LSTC expects the conference to be held regularly and become a platform for researchers and engineers exchanging ideas and advocating new developments.

We aim to encourage the communications between software developers and users and among users themselves. Users in academia and industry would have a chance to share their research and experience. People from LSTC would have a chance to share their new developments. We welcome all LS-DYNA users to share their knowledge by submitting papers.

Conference Hosts:

Livermore Software Technology Corp. Dalian Fukun Technology Co., LTD

Conference: Oct. 16th-18th, 2013

Training courses: Oct. 15th-16th, 2013

Location:

Yinfan Hotel, 135 JinMaLu Road, Dalian Development Zone, Dalian, China.

Conference website:

http://www.lsdyna.cn http://www.dalianfukun.com/conference

Contact us: chinaconf@lstc.com



BETA CAE SYSTEMS SA

http://www.facebook.com/pages/BETA-CAE-Systems-SA/193472524006194

Cray Inc.

http://www.facebook.com/crayinc

ESI Group

http://www.esi-group.com/corporate/facebook/



BETA CAE SYSTEMS SA

http://twitter.com/betacae

Cray Inc.

http://www.twitter.com/cray_inc

ESI Group

http://twitter.com/ESIgroup

ETA

http://twitter.com/ETA_Inc

GNS

https://twitter.com/gnsmbh



BETA CAE SYSTEMS SA

http://www.linkedin.com/company/beta-cae-systems-s.a.?trk=fc_badg

Cray Inc.

http://www.linkedin.com/company/4936

ETA

http://www.linkedin.com/groupRegistration?gid=1960361

Oasys

http://www.linkedin.com/groups/Oasys-LSDYNA-Environment-Software-4429580?gid=4429580&trk=hb_side_g



BETA CAE SYSTEMS SA

http://www.youtube.com/user/betacae

Cray Inc.

http://www.youtube.com/user/crayvideo

ESI Group

http://www.youtube.com/ESIgroup

ETA

http://www.youtube.com/user/etainfo1



ETA: http://eta.com/company/news-eta?format=feed&type=rss

Total Human Model for Safety - THUMS

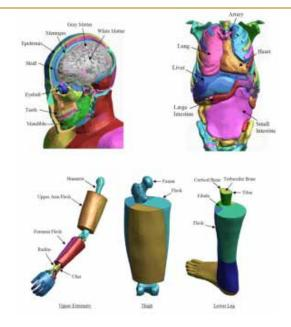
LSTC is the US distributor for THUMS



About

The Total Human Model for Safety, or THUMS®, is a joint development of Toyota Motor Corporation and Toyota Central R&D Labs. Unlike dummy models, which are simplified representation of humans, THUMS represents actual humans in detail, including the outer shape, but also bones, muscles, ligaments, tendons, and internal organs. Therefore, THUMS can be used in automotive crash simulations to identify safety problems and find their solutions.

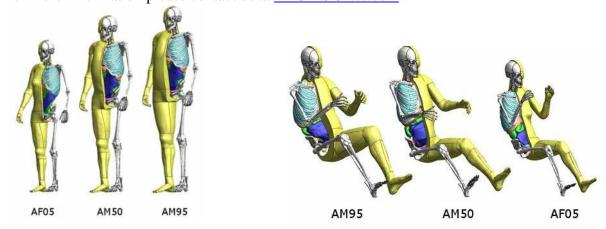
THUMS is limited to civilian use and may under no circumstances be used in military applications.



Model Details: Each of the different sized models is available as sitting model to represent vehicle occupants and as standing model to represent pedestrians.

The internal organs were modeled based on high resolution CT-scans.

LSTC is the US distributor for THUMS. Commercial and academic licenses are available. For more information please contact us at THUMS@lstc.com.



THUMS®, is a registered trademark of Toyota Central R&D Labs.



HPC on-demand for academic users

Run your LS-DYNA simulations and pay for what you use on a turn-key environment



- For LSTC academic customers.
- · Run your simulations from 0.05 €CCH without reservation
- Remote visualization using LS-PrePost
- Avoid installation and maintenance costs
- Other simulation applications also ready to use
- · Global connectivity, remote graphics and collaborative environment
- · Large number of cores available

For more information please visit: www.gompute.com

Price for computing-core/hour (CCH). Licenses and account set up are not included. Pricing valid only for universities, academic centers and research institutes. The following are trademarks or registered trademarks of Livermore Software Technology Corporation in the United States and/or other countries: LS-DYNA, LS-OPT, LS-PrePost, LS-TaSC. Gompute is owned and operated by Gridcore AB, 2012 All rights reserved.

EGOMPUTE



The Gompute User Group Meeting is a conference oriented to the simulation industry which provides an opportunity to professional users and providers to share knowledge and meet personally. Here you can find more about simulation software, high performance computing hardware and other people experiences in the field of simulation.

Scope of the Meeting: The use of numerical simulations for the evaluation of prototypes and processes is a growing industry which allows time shortening of development. This takes place in many different areas as Continuum Mechanics, Computational Chemistry, Electromagnetics, Risk modeling, Rendering, etc. Commercial implementations of such a tool has gained in maturity and reliability and the Simulation Industry is a growing market which naturally prompts other associated areas such as High performance computing hardware and System integration.

The intention of the Organizing Committee for Gompute Users Meeting 2013 is to gather all relevant actors in the Simulation Industry in the Nordic countries:

Gompute User Meeting 2013

April 23rd -24th, 2013 8th Gompute User Meeting Scandic Crown Hotel, othenburg Sweden.

Meetings:

Tuesday the 23rd 8 am until 5 p.m. Wednesday 24th, 9 am until 4 pm.

Evening event takes place at:

Villan Chalmers Tuesday 23rd of April at 7 pm

- 1. Engineers (Fluid Dynamics, Stress analysis, Electromagnetism)
- 2. Scientific users
- 3. Decision makers for HPC investments
- 4. Contractors
- 5. Academics
- 6. Users in general

Topics to be covered by the convention are:

- 1. Simulation Tools (both commercial and free), this includes: Fluid Dynamics, Stress Mechanics, Visualization, Mesh generation, Model Optimization, etc...
- 2. Simulation Techniques
- 3. Computing Hardware
- 4. Linux for High Performance Computing.

Registration: This event is free of charge. To register for the event please visit: www.gompute.com

We hope to meet you at Gompute User Meeting!



SMP version license only, (LS-DYNA MPP is not included)



- Workstation versions of Microsoft Windows[®]
 - Version XP and above.
- Executable is node locked to a single user workstation.
- · Simultaneous jobs permitted, up to a total in-use core count of 16.
 - o 16 one-core, 8 two-core, 4 four-core, etc.,
- In general the scaling of SMP version is comparable to MPP versions up to 4 cores. Scalability is problem dependent and is not guaranteed.

Includes:

- Pre- and Post-processor LS-PrePost®
- Optimization Software: LS-OPT® and LS-TaSCTM
- · LSTC dummy and barrier models
- · All Features of LS-DYNA® are included: Explicit, Implicit, CFD, Thermal....

For Information contact LSTC.



Livermore Software Technology Corp. ,

7374 Las Positas Road, Livermore, CA 94551

Telephone: (925) 449-2500 • Fax: (925) 961-0806


www.lstc.com sales@lstc.com

Time-Domain Finite Element Methods for Maxwell's Equations in	Jichun Li
Metamaterials (Springer Series in Computational Mathematics	
Finite Element Analysis: A Primer (Engineering)	Anand V. Kulkarni - V.K. Havanur
Finite Element Methods for Engineers	Roger T. Fenner
July 2013 Finite Element Mesh Generation	Daniel Lo
January 2013 The Finite Element Method: Theory, Implementation, and Applications (Texts in Computational Science and Engineering)	Mats G. Larson -, Fredrik Bengzon
January 2013 Finite and Boundary Element Tearing and Interconnecting Solvers for Multiscale Problems (Lecture Notes in	Clemens Pechstein
Computational Science and Engineering)	
January 2013 Structural Analysis with the Finite Element Method. Linear Statics: Volume 2: Beams, Plates and Shells (Lecture Notes on Numerical Methods in Engineering and Sciences)	Eugenio Oñate
Elementary Continuum Mechanics for Everyone: With Applications to Structural Mechanics (Solid Mechanics and Its Applications)	Esben Byskov


Reference Library

Recommended Reading

Reference Library







<u>Finite Element Analysis</u>
<u>Theory and Application</u>
with ANSYS (3rd Edition)

Practical Stress
Analysis with Finite
Element


the Finite Element
Method

A First Course in

Saeed Moaveni

Bryan J Mac Donald

Daryl L. Logan




Finite Element

Modelling Techniques

in MSC.NASTRAN

and LS/DYNA

Sreejit Raghu




Finite Element

Analysis/formulation

& verification

B. A. Szabo



Introduction to


Theoretical and

Computational Fluid

Dynamics

C. Pozrikidis

Reference Library Recommended Reading Reference Library




<u>Viskoplastische Stoffgesetze</u> <u>für Thermoplaste in LS-</u>

DYNA: Theorie und Aspekte


der Programmierung

Matthias Vogler



Meshless Methods in Solid Mechanics

Youping Chen



Geotechnical Earthquake
Engineering

Steven Lawrence Kramer



Biomechanical Systems
Technology: Computational
Methods

Cornelius T. Leondes




Numerical response of steel reinforced concrete slab subjected to blast and pressure loadings in LS-DYNA.

Vivek Reddy




Formulas for Mechanical and Structural Shock and Impact


Gregory Szuladziniski



The Finite Element
Method



Computational Fluid
Dynamics




An Introduction to
Computational Fluid
Mechanics by Example

Thomas J. R. Hughes

T. J. Chung

Sedat Biringen



Fundamentals of Earthquake Engineering


Amr S. Elnashai



Computational Fluid

Dynamics

John David Anderson



Computational Fluid
Dynamics: A Practical
Approach [Paperback]

Guan Heng Yeoh

Reference Library Recommended Reading Reference Library

Theories, Methods and Numerical Schrology of Wheel Methods (and and histo forming material and another forming material and another part to the schrology of th	Computational Fluid Dynamics for Elig neers	板料成形 CAE设计及应用 —AIDYVATORM	APPLIED METAL FORMING *COLORO FEM ANALYBIS
Theories, Methods	CFD for Engineers	CAE design and sheet	Applied Metal
Ping Hu, Ning Ma,		metal forming Li Fei Zhou Deng	Forming
Sheet Metal Forming Processes Grant			
Micro Metal			
Forming (Lecture			
Notes in Production			
Engineering)			

http://www.duboisschwertraining.com/

Explosives Modeling For Engineers A New LS-DYNA Course by Paul Du Bois & Len Schwer



Photo credit:

"Instability of Combustion Products Interface from Detonation of Heterogeneous Explosives" David L. Frost, Zouya Zarei, and Fan Zhang – with permission to use.

LS-DYNA simulations involving explosives can be modeled on several engineering levels from simple application of equivalent pressure histories via *LOAD_BLAST_ENHANCED, explicit inclusion of explosive charges using Equations-of-State and detonation via *INITIAL_DETONATION, and detonation of explosive due to impact using

*EOS_IGNITION_AND_GROWTH_OF_RE ACTION_IN_HE. The analyst selects the appropriate degree of model sophistication to satisfy the intended use of the model results.

Modeling explosives is analogous to material modeling: LS-DYNA offers numerous models for both and the user needs to select an appropriate model based on both applicability to the application of interest and the availability of appropriate input parameter data. While the selection of an appropriate material model is often driven by the availability of the input parameter data, analysts over time develop a more in depth theoretical knowledge of some material models, a personal library of material parameters and thus a preference for certain

material models. However, when it comes to explosive modeling, most engineers rely entirely on literature references to equations-of-state with provided data. Typically, little effort is spent on acquiring any theoretical knowledge of the equations-of-state being used, nor how the input parameters were determined.

Such cursory knowledge of explosives is often deemed acceptable, and may likely be acceptable in simulations involving fairly large standoff distances between explosive and target. However, for simulations where the explosive charge and target are not distant, or for sympathetic detonation of explosives, a more thorough knowledge of explosive modeling is required.

This class focuses on the application of LS-DYNA to modeling explosives. The modeling methods are illustrated through case studies with sufficient mathematical theory to provide the user with adequate knowledge to then confidently apply the appropriate modeling method.

Intended Audience

This training class is intended for the LS-DYNA analyst possessing a comfortable command of the LS-DYNA keywords and options associated with typical Lagrange and Multi-Material Arbitrary Lagrange Eulerian (MM-ALE) analyses. The training class will attempt to provide the analyst with the additional tools and knowledge required to model explosives for a range of applications. The typical attendee is likely to have a background in defense applications, to include protective structures and vehicle vulnerability, Homeland Defense topics, and terrorist threat mitigation techniques. The theory illustrations portions of the class will benefit LS-DYNA users and non-LS-DYNA users alike.

Class Topics

- Introduction to Explosives (Paul)
- Detonation Waves and Explosives (Paul)
- Simulation of Propellants with Application to Interior Ballistics (Paul)
- Impact Detonation via Ignition and Growth of Reaction in High Explosives (Len)

- Flyer Plate Calibration of Detasheet EOS (Len)
- Introduction to Non-Ideal and After Burning of Explosives (Len)
- Equivalency of TNT (Len)

Paul Du Bois and Len Schwer have combined their more than 50 years of experience in non-linear numerical analysis, consulting and training to provide in-depth instruction on several advanced LS-DYNA topics. Their unique team training approach provides an increased depth and breadth of topical knowledge, plus differing viewpoints on methods and motivation.

Their training classes provide sufficient theory to allow analysts to understand the underlying phenomenon and solve more than just example problems. They disdain the "what to put" type training that emphasizes "typical" values for keyword parameters. Practical examples are presented by the instructors - thus no class time is wasted learning tedious keyword input, but rather learning concepts, and limitations, that are critical to effective use of LS-DYNA's advanced methodologies.

Schedule of future classes and pricing available at www.duboisschwertraining.com

LSTC Brochure One Day Course Series

2013 New Courses are available from Livermore Software Technology Corporation. LSTC Developers, and Consulting Instructors have developed a series of (1) one day specialty seminar/course training series.

Brochure available - contact class@lstc.com

Contents

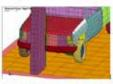
Date	Location	Class	Instructor
March 01	The Implicit Solver LS-DYNA	Internet	Al Tabiei
April 12	Using the heat transfer capabilities in LS-DYNA	MI	Arthur Shapiro
April 16	ICFD and FSI problems in LS-DYNA R7	MI	Inaki Caldichoury
April 17	ICFD and Conjugate Heat Tranfer problems in LS-DYNA R7	MI	Inaki Caldichoury
April 18	EM in LS-DYNA R7	MI	Inaki Caldichoury
May 15	ICFD and FSI problems in LS-DYNA R7	CA	Inaki Caldichoury
May 16	ICFD and Conjugate Heat Tranfer problems in LS-DYNA R7	CA	Inaki Caldichoury
May 17	EM in LS-DYNA R7	CA	Inaki Caldichoury

LSTC Internet Class Series - LS-DYNA The Implicit Solver

March 01, 2013 Instructor: Al Tabiei

Contact <u>class@lstc.com</u> to register

Implicit Nonlinear






Implicit One Day Internet Class Registration: \$375 Student: \$150

For LS-DYNA users to get started on implicit problems with minimal effort.

The most important elements to start using LS-DYNA Implicit successfully will be presented including an additional, no fee, workshop.

Implicit Eigenvalue





Additional workshop: There is an optional one day (8 hours) of workshop on line, at no additional cost, to be determined the day of the class. The workshop online is not necessary to get started with LS-DYNA Implicit. However, it is recommended for LS-DYNA users in this field.

Class Material: Course notes will be available for download the morning of the class.

A 30-day demo LS-DYNA license will be authorized after the class to continue your learning experience.

March 01, 2013 8 hours Eastern Standard Time

Class: 8:30 - 10:00
Break: 10:30 - 12:00
lunch: 12:00 - 1:00
Class: 1:00 - 3:30
Break: 3:30 - 4:00
Summary 4:00 - 4:30



Certificate of Completion issued: Livermore Software Technology Corporation

Sections covered during the course

- 1. Implicit versus Explicit
- 2. Equilibrium, Nonlinearity, and Linearization
- 3. Activating the Implicit Solver
- 4. Material Models and Element Types
- 5. Contact for Implicit
- 6. Eigenvalue Analysis
- 7. Dynamic Analysis using Modal Results
- 8. Springback
- 9. Additional Implicit Features
 - * Explicit-Implicit Switch
 - * Buckling Analysis
 - * Control Implicit Termination
 - * Inertia Relief
 - * Consistent Mass
 - * Condensation
- 10. Implicit in MPP 11. Linear Equation Solver
- 12. Practical Guidelines
- 13. Trouble Shooting and Ways to Battle Divergence
- 14. Summary

LSTC One Day Class - Modeling Warm Forming & Hot Stamping

April 12th, 2013 Using the heat transfer capabilities in LS-DYNA. LSTC Michigan Office Instructor: Dr. Arthur Shapiro

LSTC 1 Day Series Registration: \$100.00 Students \$50.00

Contact: class@lstc.com



Hot Stamping Process

fringes of temperature



Description: This class provides guidelines in using the heat transfer capabilities in LS-DYNA to model coupled thermal-stress problems with a focus on warm forming and hot stamping manufacturing operations. It is intended for people with a background in using LS-DYNA for computational mechanics, but who are not familiar with modeling heat transfer or coupled thermal-stress.

Class Material: A 30-day demo LS-DYNA license will be authorized after the class to continue vour learning experience. Course Notes will be distributed the morning of the class.

Sections covered during the course

- Getting Started Learn to create a KEYWORD input file to solve for the thermal *expansion of an aluminum block. Lean how to interpret LS-PrePost temperature fringe* plots to gain knowledge of the physical process.
- Equation Solvers & Nonlinear Solution Method Learn the advantages and disadvantages of the Gauss direct solvers & conjugate gradient iterative solvers in LS-DYNA. Learn the nonlinear heat transfer keyword parameters and how Newton's nonlinear method works.
- Time Step Control Learn how to select a thermal and mechanical time step size, and understand the difference between explicit and implicit solution methods.
- Initial and Boundary Conditions Learn how to define temperature, flux, convection, and radiation boundary conditions. Learn how to hand calculate a convection heat transfer coefficient, which is the parameter with the greatest uncertainty in your model.
- Thermal-Mechanical Contact Learn thermal-mechanical contact modeling issues with sheet metal forming applications.
- Thermal-stress coupling An introduction to coupled thermal stress modeling. Topics include conversion of plastic work to heat, conversion of sliding friction to heat, and calculation of thermal expansion. Thermal-mechanical material constitutive models are also presented.
- · Modeling Hot Stamping The Numisheet 2008 B-pillar hot stamping benchmark problem BM03 is presented and solved.
- Modeling Warm Forming The Numisheet 2011 magnesium warm forming benchmark problem BM02 is presented and solved

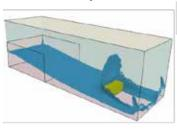
Class Information: Class Starts at 9AM. Lunch will be provided.

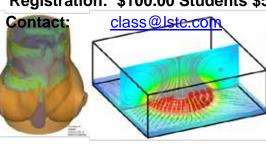
Certificate of Completion issued: Livermore Software Technology Corporation

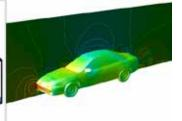
April 26th, 2013 Incompressible CFD (ICFD) and FSI in LS-DYNA R7

LSTC Michigan Office Instructor: Iñaki Çaldichoury

LSTC 1 Day Series Registration: \$100.00 Students \$50.00







Description: This class provides an introduction to the Incompressible CFD (ICFD) solver in LS-DYNA. Key physical and numerical concepts are presented; keyword examples are described and studied. A special focus

Prerequisite: A background in using LS-DYNA for computational mechanics. CFD basic knowledge is appreciated but not mandatory. It is not necessary to have any experience using the classic so called ALE module for modeling fluids in LS-DYNA.

Class Material: A 30-day demo LS-DYNA license will be authorized after the class to continue your learning experience. Course Notes will be distributed the morning of the class.

Sections

Introduction to the ICFD solver

- o Background
- o Main characteristics
- o Examples of applications

Setting up a pure ICFD problem

- o Step by step keyword set up
- o Mesh refinement tools
- Advanced features

Current and future post treatments

General principles

- Fluid mechanics
- o The Volume mesher
- o FSI and thermal coupling

FSI problems

- o Loose FSI coupling
- o Strong FSI coupling
- Advanced mesh control tools

Documentation and references

Class Information: Class Starts at 9AM. Lunch will be provided.



LSTC One Day Class Series Intro to LS-DYNA R7 ICFD module

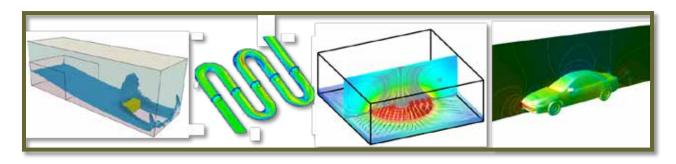
#2 Conjugate: Incompressible CFD (ICFD) and Conjugate

heat transfer in LS-DYNA R7

Instructor: Iñaki Çaldichoury

LSTC Michigan April 17th, LSTC California May 16th, 2013 LSTC 1 Day Series Registration: \$100.00 Students \$50.00

Contact: class@lstc.com



Description: This class provides an introduction to the Incompressible CFD (ICFD) solver in LS-DYNA. Key physical and numerical concepts are presented; keyword examples are described and studied. Among the various possible applications, this class focuses on the coupling with the LS-DYNA thermal solver for conjugate heat problems.

Prerequisite: A background in using LS-DYNA for computational mechanics and thermal problems for solids. CFD basic knowledge is appreciated but not mandatory. It is not necessary to have any experience using the classic so called ALE module for modeling fluids in LS-DYNA.

Class Material: A 30-day demo LS-DYNA license will be authorized after the class to continue your learning experience. Course Notes will be distributed the morning of the class.

Sections

Introduction to the ICFD solver

- o Background
- o Main characteristics
- o Examples of applications

Setting up a pure ICFD problem

Current and future post treatments

- o Step by step keyword set up
- Mesh refinement tools
- Advanced features

General principles

- o Fluid mechanics
- o The Volume mesher
- o FSI and thermal coupling

Conjugate heat transfer problems

- o Fluid only thermal problem
- o Convection modeling
- Coupled conjugate heat transfer problems

Documentation and references

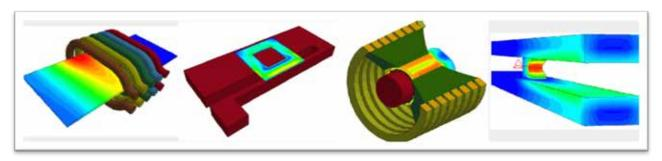
Class Information: Class Starts at 9AM. Lunch will be provided.

#3 Electromagnetism (EM) in LS-DYNA R7

Instructor: Iñaki Çaldichoury

LSTC Michigan April 18th, LSTC California May 19th, 2013 LSTC 1 Day Series Registration: \$100.00 Students \$50.00

> class@lstc.com Contact:



Description: This class provides an introduction to the Electromagnetism (EM) solver in LS-DYNA. Key physical and numerical concepts are presented; keyword examples are described and studied. The main applications include magnetic metal forming, welding, bending, ring expansions, inductive heating, resistive heating, rail guns and so forth.

Prerequisite: A background in using LS-DYNA for computational mechanics and thermal problems for solids. Electromagnetism basic knowledge is appreciated but not mandatory.

Class Material: A 30-day demo LS-DYNA license will be authorized after the class to continue your learning experience. Course Notes will be distributed the morning of the class.

Sections

Introduction to the EM solver

- o Background
- Main characteristics
- o Examples of applications

Setting up an Eddy Current problem

- o Step by step keyword set
- o Coupling with structural and thermal solvers
- o EM equation of states

Current and future post treatments

General principles

- o Electromagnetics
- o FEM-BEM system
- Source terms
- o The FEMSTER library

Advanced capabilities

- o Inductive heating
- o Resistive heating
- EM contact
- o Magnetic materials

Documentation and references

Class Information: Class Starts at 9AM. Lunch will be provided.


LSTC One Day Class Series The corpuscular particle method (CPM)

Using the airbag particle method in LS-DYNA.

Instructors: Dr. Jason Wang Dr. Hailong Teng

LSTC 1 Day Series Registration: \$100.00 Students \$ 50.00

Contact: class@lstc.com



The corpuscular particle method (CPM)

Developed for airbag deployment simulation in LS-DYNA.

Description:

The corpuscular particle method (CPM) is developed for air•bag deployment simulation in LS-DYNA. In this method, the gas is modeled as a set of individual particles. The method could model the out-of-position (OOP) occupant interaction; it is simple, numerically robust, easier and faster than ALE. This course describes the corpuscular particle method (CPM) in LS-DYNA. It is compiled as a one-day training class, covering both background theory and practical usage of the method. The course is accompanied by a set of simple test models that help bring insight into possibilities and limitations of the method.

Class Material:

A 30-day demo LS-DYNA license will be authorized, after the class, to continue your learning experience. Course Notes will be distributed the morning of the class.

Sections covered during the course

- Introduction
- Kinetic molecular theory
- LS-DYNA CPM approach
- LS-DYNA keyword
- Case studies

Class Information: Class Starts at 9AM. Lunch will be provided. class@lstc.com

WWW.LSDYNA-ONLINE.COM

LSDYNA-ONLINE is owned and operated by Al Tabiei

Getting Started with LS-DYNA (March 29, 2013)

This course will allow first time LS-DYNA users to get started with minimal effort. The most important elements to start using LS-DYNA will be presented in the 8 hours. There is an optional one day of workshop at an additional cost. The workshop online course is not necessary to get started with LS-DYNA. However, it is recommended for users.

- · Chapter-0 Introduction LS-DYNA Manager
- Chapter-1 Introduction to LS-PrePost
- Chapter-2 Minimum Requirement to Run LS-DYNA
- · Chapter-3 Choosing Elements
- · Chapter-4 Choosing a Material Model
- · Chapter-5 Applying Loads
- · Chapter-6 Initial Conditions
- Chapter-7 Boundary Conditions
- · Chapter-8 Defining Contact
- · Chapter-9 Output Control and Databases
- · Chapter-10 Critical Time Step
- Chapter-11 Hourglassing
- Chapter-12 Connecting Parts
- Chapter-13 Damping
- · Chapter-14 How To Tell If Your FE Model Is Correct
- Chapter-15 Summary
- · Chapter-16 Other Courses & References

For further information contact: courses@lsdyna-online.com or 513-3319139

WWW.LSDYNA-ONLINE.COM

LSDYNA-ONLINE is owned and operated by Al Tabiei

Getting Started With Blast and Penetration Using LS-DYNA (May 3, 2013)

This course will allow LS-DYNA users to get started on blast and penetration problems. The most important elements to start using LS-DYNA for such problems will be presented in the 8 hours. There is an optional one day (8 hours) of workshop at an additional cost. The workshop online course is not necessary to get started with LS-DYNA blast and penetration. However, it is recommended for users.

- 1-Introduction to Blast and Penetration
 - o Introduction to Wave Propagation
 - **§** Wave propagation in incompressible material
 - **§** Wave propagation in compressible material
 - Numerical Techniques to solve High energy problems
 - § Lagrangian, Eulerian and ALE, SPH, and EFG
 - Which method should be used and sample applications
- 2-Blast & Penetration
 - Blast Wave Simulations Techniques
 - o Guidelines for Penetration Simulation
 - Sample Applications:
- 3-Failure and Damage Modeling
 - o Fracture, Damage, and Element Erosion
- 4-Blast Mitigation Structures (review of the literature)
 - Blast Mitigation Concepts
 - Blast Mitigation Concepts Civil/Structures
 - Seat Design for Blast Mitigation

For further information contact: courses@lsdyna-online.com or 513-3319139

WWW.LSDYNA-ONLINE.COM

LSDYNA-ONLINE is owned and operated by Al Tabiei

Getting Started With Fluid Structures Interaction Using LS-DYNA (April 5, 2013)

This course will allow LS-DYNA users to get started on using LSDYNA for Fluid Structure Interaction (FSI) problems. The most important elements to start using LS-DYNA for such problems will be presented in the 8 hours. There is an optional one day (8 hours) of workshop at an additional cost. The workshop online course is not necessary to get started with FSI LS-DYNA. However, it is recommended for users.

- Introduction
 - When to use Eulerian and ALE
 - o Sample applications
- Eulerian capabilities
 - o Euler and ALE element library
 - o Boundary conditions
 - o Initial conditions
- Basic concepts of arbitrary Langrange-Euler (ALE)
 - o Advantages of ALE formulation
 - o How it works
- Basic concepts of Multi-Material
 - o When to use multi-material
 - o Advantages of multi-material formulation
- Basic concepts of fluid/structure coupling
 - o Different coupling methodologies
 - o When to use them
- Modeling techniques
 - o Mesh design
 - Problem initialization
 - o Post-processing

For further information contact: courses@lsdyna-online.com or 513-3319139

Submit papers to: editor@feainformation.com

cc: mv@feainformation.com

Paper Length: Maximum Length 3000 8.5 x 11-inch paper

Margins: 1 inch all sides

Trademark: When you refer to a product use registered or trademark symbols,

if applicable, at the first occurrence and in Title.

<u>Title:</u> All major words in the title should be <u>uppercase</u>.

Headers and Footer: Please do not insert a header and footer.

<u>Text format:</u> Text format is single column..

Font: Times New Roman or Times - True-Type not bit mapped

Figures

Scaling

Scaling a picture within the MS Word file <u>does not</u> reduce the actual amount of memory that it takes to save the picture. For normal size figures it does not matter, but if you insert a very large file, e.g., 20 MB file, and then scale it inside of MS Word the original file, 20 MB, is still incorporated into the MS Word file. If you scale the figure before you insert it into the document it will reduce the actual size of the file. Unfortunately, once a figure is placed inside of a MS Word file it is almost impossible to extract it and modify it with a program like PhotoShop to reduce the size. So we cannot editor it ourselves when preparing the Conference Proceedings.

Figure Placement

Center all figures horizontally in the document. Modifying the figure layout so it **DOES NOT** move with the text will help to eliminate the box jumping around when trying to adjust the position with respect to the text.

Text Boxes

Using a Text Box to insert figures makes it easier to position them within the document. It is not a requirement but just a suggestion. Also modifying the text box so it **DOES NOT** move with the text will help to eliminate the box jumping around when trying to adjust it's position with respect to the text.

Figures created within MS Word

If you create the figures with MS Word please group the parts together.

Title

(Centered Bold 18 point Times New Roman) (Capitalize the first letter of each major word)

TWO SPACES

Author's Name (Centered 14 point Times New Roman) Affiliations (Centered Italic 12 point Times New Roman) TWO SPACES

Abstract (Centered Bold 14 point Times New Roman)

Text (Italics 11 point Times New Roman)

TWO SPACES

Section Title (Centered Bold 14 point Times New Roman)

Text (12 point Times New Roman)

Do not indent paragraphs – skip one space between each paragraph.

Skip one space between each section header and next typed section.

Paragraphs should be justified (blocked appearance) left /right justified

Refere nces (Centered Bold 12 point Times New Roman)

Text (11 point Times New Roman)

Line Spacing	Font	Size	Bold	Italics	Position	Paragraph
0 before 0 after						
Multiple at 1.2						
Title	Times New	18 pt	Yes	No	centered	
	Roman					
Authors Name	Times New	14 pt	No	No	centered	
	Roman					
Affiliation	Times New	12 pt	No	Yes	centered	
	Roman					
Abstract (title)	Times New	14 pt	Yes	No	centered	
	Roman					
Abstract	Times New	11 pt	No	Yes	Left	
(description)	Roman				justified	
Section Title	Times New	14pt	Yes	No	centered	
	Roman					
Paper Typing	Times New	12 pt	No	No	left	No
	Roman				justified	indents for
						paragraph
Reference Title	Times New	12 pt	Yes	No	Centered	
	Roman					
References Typed	Times New	11 pt	No	No	left	
	Roman					

A sample of the first few pages of a published paper follows on the next pages

Validation Process of the Electromagnetism (EM) solver in LS-DYNA® v980: The TEAM Problems

Iñaki Caldichoury Pierre L'Eplattenier

Livermore Software Technology Corporation 7374 Las Positas Road, Livermore, CA 94551

Abstract

LS-DYNA version 980 includes an electromagnetic (EM) solver that can be coupled to the solid mechanics and thermal solvers of LS-DYNA to take full advantage of its capabilities to successfully solve complex industrial applications such as magnetic metal forming or welding, induced heating, and so forth. This paper will provide some insight on the validation process that is currently under way and focus on the so-called TEAM (Testing Electromagnetic Analysis Methods) problems.

TEAM Workshops are meetings of an open international working group aiming to compare electromagnetic analysis computer codes. A series of TEAM Workshops was started in 1986 and has been organized in two-year rounds, each comprising a series of "Regional" workshops and a "Final" Workshop, as a satellite event of the COMPAQ Conference.

The TEAM problems consist in a set of test-problems, with precisely defined dimensions, constitutive laws of materials, excitations, etc., each backed by a real laboratory device, on which measurements can be made. The range of the TEAM problems cover a wide area of applications and features such as moving or non-moving conductor parts, magnetic elements, conductors in time dependent magnetic fields and so forth.

Several TEAM test cases and their simulation results that are part of the global validation process of the solver will therefore be presented highlighting some features and application domains of the solver.

1- Introduction

LS-DYNA version 980 aims to solve complex multi-physics problems involving electromagnetism, fluids or chemistry interacting with the solid mechanics and thermal solvers of LS-DYNA. As the development of these solvers progresses, several verification, validation and benchmarking tests have been conducted both internally at LSTC and externally by beta testing users in order to track bugs and improve numerical accuracy. This paper will focus on the electromagnetism solver (EM) and present some of the test cases studied internally that have been used in order to validate some newly implemented features. These test cases are all part of the so-called TEAM problems

TEAM Workshops are meetings of an open international working group aiming to compare electromagnetic analysis computer codes. A series of TEAM Workshops was started in 1986 and has been organized in two-year rounds, each comprising a series of "Regional" workshops and a "Final" Workshop, as a satellite event of the COMPAQ Conference [1].

The TEAM problems consist in a list of test-problems, with precisely defined dimensions, constitutive laws of materials, excitations, etc., and each backed by a real laboratory device, on which measurements can be made. Some of these TEAM problems have been reproduced and studied in order to validate some of the new features of the electromagnetism solver.

After briefly presenting the solver's main applications, this paper will focus on the new features that have been implemented and use some TEAM problems results for illustration. A brief description of each model will be given as well as some of the main results obtained. In the future, a more complete description of these test cases will be made available for users who would wish to try and reproduce them.

2- Summary of the solver's main applications

The Electromagnetism solver solves the Maxwell equations in the Eddy current (induction-diffusion) approximation. This is suitable for cases where the propagation of electromagnetic waves in air (or vacuum) can be considered as instantaneous. Therefore, this wave propagation is not solved. The Maxwell equations are solved

using a Finite Element Method (FEM) for the solid conductors coupled with a Boundary Element Method (BEM) for the surrounding air (or insulators). Thus, no air mesh is necessary (See [2], [3], [4] for more details).

The solver is also coupled with the solid mechanics solver in LS-DYNA and has been successfully used in order to solve complex problems involving magnetic forces and structural deformations such as in metal forming, metal cutting, metal welding or bending or high magnetic pressure generation.

Furthermore, the Joule heating is also taken into account for coupling with the LS-DYNA thermal solver thus allowing solving induced heating problems such as for instance, a coil moving over a conductive plate and heating it.

3- External magnetic field

3-1 Description

It is now possible to set up a uniform external magnetic field. The time dependency of each component in space can be set up through a load curve. This external magnetic field is then applied on the conductor parts where induced currents are generated and the classic Eddy current problem is solved [2], [3]. This feature can be useful in cases, where the user knows or has a good idea of the magnetic field generated by the coil on the workpiece. This way, he doesn't have to build to whole coil which can save a lot of calculation time.

3-2 The TEAM 4 problem

The TEAM 4 problem [1] is a simple test case which consists of a rectangular aluminum brick of conductivity with a rectangular hole placed in a time varying, space uniform magnetic field (See Figure 1 for the brick and hole dimensions). The magnetic field is perpendicular to the faces with the hole, and decays exponentially with time.

The main objective of the problem is to calculate the total circulating current density in the brick. Figure 2 shows the induced current vectors flowing around the hole and the magnetic field vectors oriented in the z-direction which get stronger closer to the hole. Figure 3 offers a superposition between the historical results [1] [5] obtained for the FELIX brick experiment and the LS-DYNA simulation. A good agreement can be observed despite the rather coarse mesh employed.

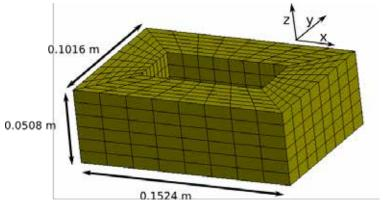


Figure 1 TEAM 4 Geometry and Mesh. Central hole: